

KIT - Kalaignarkarunanidhi Institute of Technology

An Autonomous Institution

Approved by AICTE, New Delhi & Affiliated to Anna University, Chennai Accredited by NAAC with 'A' GRADE & NBA (AERO, CSE, ECE, EEE, MECH & MBA)

An ISO 9001: 2015 Certified Institution, Coimbatore - 641 402.

Regulations, Curriculum & Syllabus - 2023

(For Students admitted from the Academic Year 2023-24 and onwards)



BACHELOR OF ENGINEERING DEGREE
IN
ELECTRONICS ENGINEERING
(VLSI Design and Technology)

	Vision and Mission of the Department		
Vision			
0	To impart standard education, training and research in the field of Electronics and Communication Engineering and to produce globally proficient engineers		

Mission		
0	Develop entrepreneurship qualities and good management practices by adhering to the professional ethical code.	
0	Facilitates industry institution interaction in teaching & learning, consultancy and research activities to accomplish the technological needs of the society.	
0	Provide quality and contemporary education in the domain of ECE to produce globally competitive engineers.	

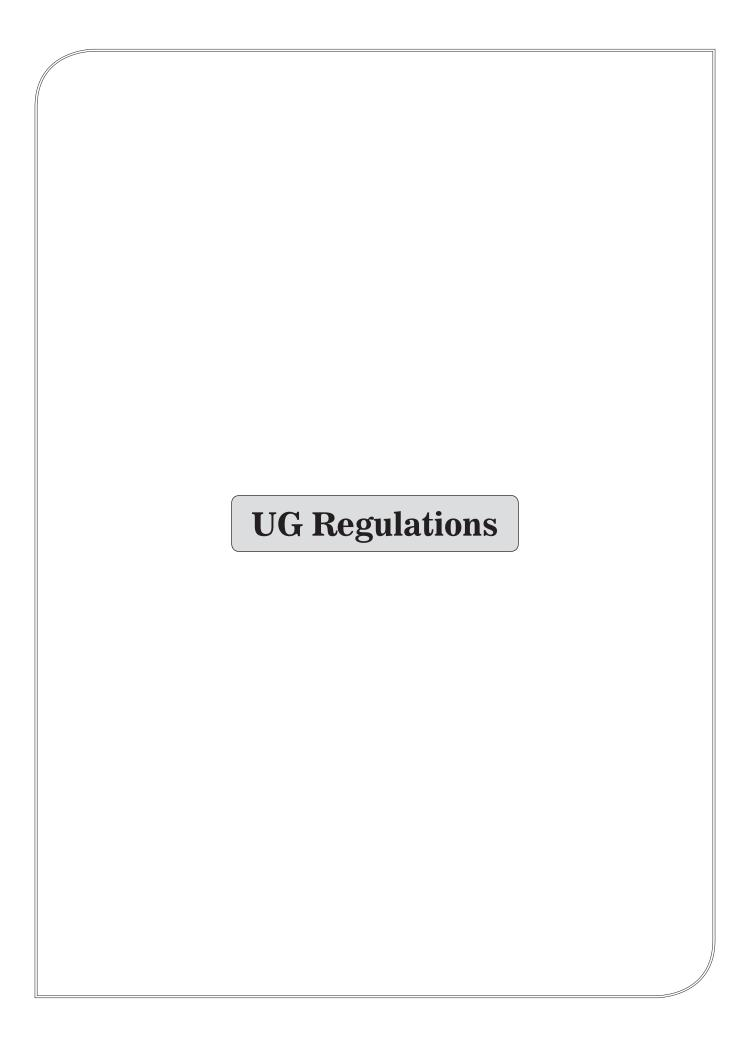
Program Educational Objectives (PEO's)		
PEO 1	Our graduates will exhibit knowledge in Electronics and Communication Engineering and related fields for professional achievement in industry and academia or to become an entrepreneur.	
PEO 2	Our graduates will acquire the skills to identify and engage in query, develop new innovations and products in allied area of Electronics and Communication engineering.	
PEO 3	Our graduates will develop technological requirement for the society through lifelong learning.	

Programme Outcomes (PO's) Students graduating from B.E. Electronics Engineering (VLSI Design and Technology) should be able to: PO 1 Engineering knowledge: Apply the fundamental knowledge of mathematics, science and Engineering for the solution of complex Electronics and communication engineering problems. Problem analysis: Identify, formulate, research literature, and analyze complex electronics and communication engineering problems reaching substantiated conclusions using first principles of mathematics, natural sciences, and engineering sciences. Design / Development of Solutions: Design solutions for complex electronics engineering problems and design system components or processes that meet the specified needs with appropriate consideration for the public health and safety, and the cultural, societal, and environmental considerations.

PO 4	Conduct investigations of complex problems : Using research-based knowledge and research methods including design of experiments, analysis and interpretation of data, and synthesis of the information to provide valid conclusions.
PO 5	Modern tool usage : Create, select, and apply appropriate techniques, resources, and modern electronics and communication engineering tools including prediction and modeling to complex electronics and communication engineering activities with an understanding of the limitations.
PO 6	The Engineer and society : Apply reasoning informed by the contextual knowledge to assess societal, health, safety, legal, and cultural issues and the consequent responsibilities relevant to the professional engineering practice.
PO 7	Environment and sustainability : Understand the impact of the professional engineering solutions in societal and environmental contexts, and demonstrate the knowledge of, and need for the sustainable development.
PO 8	Ethics : Apply ethical principles and commit to professional ethics and responsibilities and norms of the engineering practice.
PO 9	Individual and team work: Function effectively as an individual, and as a member or leader in diverse teams and in multidisciplinary settings.
PO 10	Communication : Communicate effectively on complex engineering activities with the engineering community and with society at large, such as, being able to comprehend and write effective reports and design documentation, make effective presentations, and give and receive clear instructions.
PO 11	Project management and finance : Demonstrate knowledge and understanding of the engineering and management principles and apply these to one's own work, as a member and leader in a team, to manage projects and in multidisciplinary environments.
PO 12	Life-long learning : Recognise the need for, and have the preparation and ability to engage in independent and life-long learning in the broadest context of technological change.

Program Specific Outcome (PSO's)		
PSO 1	Analyze and Design Electronic Systems for Signal Processing and Communication Applications.	
PSO 2	Identify and Apply Domain Specific Tools for Design, Analysis, Synthesis and Validation of VLSI and Communication Systems.	

Approved by BoS Chairman



1. SHORT TITLE AND COMMENCEMENT

- These Regulations shall be called the "KIT-Kalaignarkaraunanidhi Institute of Technology, Coimbatore, Regulations for the Award of B.E. / B.Tech., Degree".
- They have been evolved, drafted and implemented after deliberations in and approvals from UGC, Anna University and Academic Council of the Institute, and are subject to changes/ modifications from time to time; (major modifications at a frequency of FOUR years in synchronization with the curriculum structure revision and minor changes as and when applicable).
- The latest / first version shall be applicable for the students enrolling for B.E. / B.Tech degree programme at this Institution from the Academic year 2023-24 and onwards.
- The regulations hereunder are subject to amendments as may be made by the Academic Council of the College from time to time. Any or all such amendments will be effective from such date and to such batches of students (including those already undergoing the programme) as may be decided by the Academic Council.

2. PREAMBLE

The regulations prescribed herein have been made by KIT, an autonomous institution, approved by AICTE,New Delhi and affiliated to the Anna University, Chennai, to facilitate the smooth and orderly conduct of its academic programmes and activities at the B.E/B.Tech., level. It is expected that the regulations will enable the students to take advantage of the various academic opportunities at the Institute and prepare themselves to face the challenges in their professional careers ahead. It may be noted that:

- a. The provision made herein shall be applicable to all the B.E/ B.Tech. programmes offered at the institution, at present.
- b. They shall also be applicable to all the new B.E /B.Tech. programmes which may be started in the future.
- c. Academic and non-academic requirements prescribed by the Academic Council have to be fulfilled by a student for eligibility towards award of B.E. / B.Tech. Degree.

3. PRELIMINARY DEFINITIONS AND NOMENCLATURE

In this Regulations, unless the context otherwise requires :

Table - 1: Preliminary Definitions and Nomenclature

SI.No.	Name	Definition
1.	Programme	Refers to Degree Programme that is B.E. / B.Tech.
2.	Branch	Refers to branch or specialization of B.E. / B.Tech. Programme, like Computer Science and Engineering, Mechanical Engineering, etc.,
3.	Course	Refers to a theory or practical subject that is normally studied in a semester, like Mathematics, Physics, etc.,

4.	Principal / Head of the Institution	Refers to the authority of the institution who is responsible for all academic activities, for the implementation of relevant rules and regulations.	
5.	Controller of Examinations (CoE)	Refers to the authority of the college who is responsible for all activities of the Examinations.	
6.	Head of the Department (HoD)	Refers to the Head of the Department concerned.	
7.	University	Refers to Anna University, Chennai	
8.	КІТ	Refers to KIT-Kalaignarkarunanidhi Institute of Technology, Coimbatore.	
9.	Curriculum	Refers to the various components / courses studied in each programme that provide appropriate outcomes (knowledge, skill and behavior / attitude) in the chosen branch of study.	
10.	L-T-P-C	Refers to Lecture, Tutorial, Practical and Credits respectively	
11.	Programme Coordinator	Refers to the coordinator of the programme concerned. He / she acts as interface between programme and key stakeholders, students, faculty and employer. He/She is responsible for planning the academic activities of the programme along with the course coordinator(s) and the HoD. He/She also prepares, evaluates and analyses the attainment of the programme outcomes along with Programme Advisory Committee.	
12.	The Faculty Advisor is responsible for providing general advice on the Academic matters, monitor the attendar and academic performance of the students and count them periodically. If necessary, the Faculty Advisor nalso inform the parents about the progress/ performance of the students concerned through HoD.		
13.	Course Coordinator	Course Coordinator is responsible for teaching the course, evaluating and analysing the performance of the students. The students is also responsible for the assessment of the Course Outcomes / Program Outcomes / Program Specific Outcomes. They can also recommend to organize workshops / seminars/guest lectures / industrial visits to meet the Course Outcomes and Program Outcomes.	

14.	Class committee	Class committee for each semester of a programme comprises of HoD, Programme Coordinator, Faculty Advisor, Course Coordinators (as applicable) and Student Representatives.
15.	Academic Evaluation The committee includes Principal, CoE, HoD concerned(Committee (AEC) details refer Appendix V)	
16.	Department Evaluation Committee (DEC) The committee included HoD (need basis), senior factorise member(s) of department from various levels, class advised to the students. (For details refer Appendix N	
17.	CIA Refers to Continuous Internal Assessment.	
18.	ESE Refers to End Semester Examination	
19.	Choice Based Credit System (CBCS) is a versatile at flexible option for each student to achieve their tarnumber of credits by using their choice both in terms pace and sequence of courses. The students are given the privilege to choose any course as an elective whether they have not studied before.	
20.	GPA Refers to Grade Point Average	
21.	CGPA Refers to Cumulative Grade Point Average	
22.	CEC Refers to Career Enhancement Courses	
23.	PCC Refers to Professional Certificate Courses	
24.	VAC	Refers to Value Added Courses

4. ADMISSION

4.1 B.E. / B.Tech. Degree Programme (I Semester)

The Candidates should have passed the Higher Secondary Examinations of (10+2) Curriculum (Academic Stream) prescribed by the Government of Tamil Nadu with Mathematics, Physics and Chemistry as three of the four subjects of study under Part-III or any examination of any other University or authority accepted by the Syndicate of Anna University as equivalent thereto.

(OR)

Should have passed the Higher Secondary Examination of Vocational stream (Vocational groups in Engineering / Technology) as prescribed by the Government of Tamil Nadu.

4.2 Lateral Entry Admission

The candidates who possessed the Diploma in Engineering / Technology awarded by the State Board of Technical Education, TamilNadu or its equivalent are eligible to apply for Lateral

entry admission to the third semester of B.E. / B.Tech., as per the rules fixed by Government of TamilNadu.

(OR)

The candidates who possess the Degree in Science (B.Sc.,) (10+2+3 stream) with Mathematics as a subject at the B.Sc. Level are eligible to apply for Lateral entry admission to the third semester of B.E. / B.Tech. Such candidates may be two additional Engineering subject(s) in the third and fourth semesters as prescribed by the AEC, if necessary.

4.3 Re - admission

Students, who have discontinued for reasons other than disciplinary action, may be readmitted as per guidelines given by DoTE, Government of Tamil Nadu and Anna University. DEC shall study and recommend on the exception and addition of courses to be registered for, by the student concerned during re-admission. The details shall be forward to AEC for approval and the committee's decision shall be final.

The eligibility criteria shall be as prescribed by Anna University, Chennai and Government of Tamil Nadu from time to time.

5. PROGRAMMES OFFERED

5.1 A student may be offered admission to any one of the branches of study approved by the Authorities. Degree programme affiliated to Anna University, under CBCS for students admitted from 2023 onwards in the following branches of Engineering and Technology as in Table 1.

B.E. Agricultural Engineering

Biomedical Engineering

Artificial Intelligence and Data Science

Computer Science and Engineering

Electronics and Communication Engineering

Computer Science and Electronics Engineering

Mechanical Engineering

Computer Science and Engineering

Mechanical Engineering

Computer Science and Engineering

(Artificial Intelligence and Machine Learning)

Table 1. List of B.E. / B.Tech. programmes offered

5.2 In addition to the regular four years B.E./B.Tech programmes, the following are offered by the Institution :

5.2.1 B.E. / B.Tech with Honors

Students can earn, BE/BTech degree with honors in the chosen discipline of Engineering by opting for six additional courses across the list of professional electives / verticals offered by their parent department.

5.2.2 B.E. / B.Tech Honors (with specialization)

Students can earn, B.E. / B.Tech degree, honors (with specialization) in the chosen discipline of Engineering by opting for six additional courses from one of the verticals offered by their parent department.

5.2.3 B.E. / B.Tech with minor degree

Students who are desirous of pursuing their special interest areas other than the chosen discipline of Engineering can earn, B.E. / B.Tech with minor degree by opting for six additional courses from one of the verticals offered by the department other than their parent Department.

6. ACADEMIC STRUCTURE OF PROGRAMMES

6.1 Medium of Instruction

The medium of instruction for the entire programme will be English.

6.2 Categorization of Courses

The B.E / B.Tech programmes shall have a curriculum with syllabi comprising of theory, theory cum practical, practical courses in each semester, professional skills training/industrial training, project work, soft skills, internship, etc., that have been approved by the respective Board of Studies and Academic Council of the College. All the programmes have well defined Programme Outcomes (PO), Programme Specific Outcomes (PSO) and Programme Educational Objectives (PEOs) as per Outcome Based Education (OBE). The content of each course is designed based on the Course Outcomes (CO). The courses shall be categorized as follows:

- i. Humanities and Social Sciences including Management (HSMC) Courses include Technical English, Communication skills, Humanities and Management.
- ii. Basic Sciences (BS) Courses include Mathematics, Physics, Chemistry, etc.
- **iii. Engineering Sciences (ES)** Courses include Engineering Practices, Engineering Graphics, Basics of Electrical / Electronics / Mechanical / Computer, etc.
- iv. **Professional Core (PC)** Courses include the core courses relevant to the chosen specialization/branch of study.
- v. **Professional Elective (PE)** Courses include the elective courses relevant to the chosen specialization/ branch of study.
- vi. Open Elective (OE) Electives from other technical and/or emerging courses are given as a separate list of Elective Courses offered by the Engineering / Science Departments and a student can choose a Course as Open Elective from the above list of Courses.
- vii. Career Enhancement Courses (CEC) include Project, Industrial Training / Practical Training/ Internship/ Summer Projects / Seminars / Professional Practices / Case Study, Value added courses.
- **viii. Mandatory Courses (MC)** include Environmental Science and Engineering, Induction Programme, Constitution of India, Essence of Indian traditional language.

^{*}Minor variations are allowed as per the need of the respective discipline.

6.3 Curriculum

The curriculum will comprise courses of study as given in respective department in accordance with the prescribed syllabi. The hours / week listed in syllabus for each of the course refer to periods/week. The curriculum consists of (a) Basic Sciences, (b) Humanities and Social sciences (c) Engineering Sciences (d) Professional cores (e) Professional electives (f) Open electives (g) Employability Enhancement courses (h) Mandatory courses and (i) Induction programme and as per AICTE guidelines.

6.4 Electives

Every student shall opt for electives from the list of electives of the respective degree programme in consultation with the Tutor, Programme Co- ordinator and the HoD. A student shall undergo two open elective courses and six professional elective courses. Professional electives will be offered from 5th semester to 8th semester. Minimum number of credits to be earned for open elective courses is 6. Minimum number of credits to be earned for professional elective courses is 18. Open electives are the elective courses offered by a department for students of other branches and professional electives are courses offered by a department to the students of their own branches only.

6.5 Project Work

Every student shall be required to undertake a suitable project in industry / research organization / department in consultation with the Head of the Department and the faculty guide and submit the project report thereon at the end of the semester in which the student registered, on date announced by the College / Department. A student shall register for the Project Work I in the 7th semester and for Project Work II in the 8th semester.

6.6 Induction Programme

All students shall undergo induction programme in the first semester for a duration of three weeks as per the guidelines of All India Council for Technical Education (AICTE). A student completing the induction programme will be awarded completed grade and only the students who complete the induction programme shall be considered as eligible for award of degree subject to satisfying other conditions. A student who does not complete the induction programme in the first semester shall Redo the same in the subsequent semesters.

6.7 Number of credits per semester

Curriculum of a semester shall normally have a blend of theory Courses and practical Courses. In addition, Career Enhancement Course(s) may also be included. Each course may have credits assigned as per clause 5.8. However, the total number of credits per semester shall not exceed 36 (including CEC, credit transfer from SWAYAM/NPTEL courses, re-registration courses, courses registered for honors/honors with specialization/minor degree, and excluding Value Added courses, reappearance courses).

6.8 Credit Assignment

Each course offered is given a L-T-P-C structure, depending on the number of Lecture (L), number of periods for Tutorial periods (T), number of periods for practical (P), C- credits required for an efficient teaching – learning process. A student is expected to put-in his / her

own efforts in proportion with periods spent in classroom, as defined in L-T-P-C structure. On successful completion of the course a student is said to have earned a specified number of credits defined for each course. Each course is assigned certain number of credits based on the following table :

Table 2 : Credit Assigned

Contact period per week	Credits
1 Lecture (L)	1
1 Tutorial Period (T)	1
1 Practical Period (P)	1/2
(Laboratory Periods / CEC / Projects)	

6.9 CAREER ENHANCEMENT COURSES (CEC)

6.9.1 Industrial Training / Practical Training/ Internship/ Summer Projects / Seminars / Professional Practices / Case Study.

The students may undergo industrial training/Internship if mandated in the curriculum for periods as specified in the curriculum during the summer/winter vacation, the training being taken on a continuous basis for the periods mentioned. The industry / organization is to be selected with the approval of the Department Evaluation Committee (DEC). The students may undergo Internship at a Research organization / University/ Industry (after due approval from the Head of the Institution) for the period prescribed in the curriculum during the summer / winter vacation, in lieu of Industrial training

The Industrial training/ Practical Training/ Internship/ Summer Projects / Seminars / Professional Practices / Case Study which is successfully completed by the student in a particular semester during the course of study is eligible for including in the grade sheet in the immediate next semester by registering it. The final year project period at industry / research organization will not be considered as industrial Training/internship.

6.9.2 Industrial Visit

Every student is required to go for at least one Industrial visit every year starting from the second year of the Programme subject to the approval of the Head of the Department and Principal. The Heads of Departments shall ensure that necessary arrangements are made in this regard.

6.9.3 Professional Certificate Courses

Students have to undergo one credit courses offered by experts from industry / research organizations and approved by academic council. Students can register such courses from his/her second year of study as and when these courses are conducted by the Departments. A student can also permitted to register for these courses of other Departments.

If a student does not successfully complete the registered industry supported one credit courses in a semester, the registration of that course will be considered as withdrawn. Further, it will not be treated as arrear and if he / she wishes, he/she can re-register for the same course in the ensuing semesters and successfully complete it as and when it is offered subsequently.

6.9.4 Online Courses offered through SWAYAM / NPTEL

Students may be permitted to register maximum of two online courses, subject to a maximum of six credits, registered through SWAYAM instead of Professional/Open Elective Courses (For Honors / Honors with Specialization / Minor degree, additional two SWAYAM / NPTEL online courses with 3 credits each, are permitted for credit transfer) of regular B.E/B. Tech Programme with the approval of BOS through DEC. The online course of minimum 3 credits can be considered instead of one Professional / Open elective course.

DEC finalizes the courses to be permitted for credit transfer through SWAYAM / NPTEL prior to the commencement of the semester. The courses selected through the SWAYAM/ NPTEL may not be necessarily the courses which are offered in the list of Professional/Open Elective courses, as part of the curriculum.

The Committee also intimates the students about the selected courses prior to the commencement of the semester, identify and designate a Course Coordinator for the online course(s) offered. The Course Coordinator guides the students throughout the course, submits the certificates and marks earned by the students to the office of the CoE during credit transfer request by the student.

The student has to register for the credit transfer of the online course during the course registration. The online course(s) which is/are successfully completed by the student in a particular semester during the course of study is eligible for credit transfer in the immediate next semester by registering it (i.e. an online course is eligible for credit transfer in the immediate next semester only)

6.9.5 Soft Skills

Every Student is required to go for soft skill courses during first year of study. The soft skill course includes the communication skill, interpersonal skill and career development courses, etc. (Non Credit).

6.9.6 Value added courses

Value added courses shall be offered by the Department with the prior approval from BoS. The credits earned through value added course shall be over and above the total credit requirement prescribed in the curriculum for the award of degree. Students can earn maximum of six credits from a value added courses subject to maximum of one value added course per semester. The permitted credit structure for a value added course is 3. Industry offered and skill development courses shall be considered under this category. These value added courses can also be undergone through online platform approved by the Board of Studies through DEC. The course(s) (if pursued through online mode) which is/are successfully completed by the student in a particular semester during the course of study is eligible for including in the grade sheet in the immediate next semester by registering it.

Students may be permitted to register maximum of one value added course, subject to the maximum of three credits registered through, value added course.

Instead of one professional /open elective courses of regular B.E/B.Tech. programme with the approval of Bos through DEC. The value added course of minimum 3 credits can be considered instead of one professional /open elective course.

6.9.7 Course Numbering Scheme

Each course is denoted by a unique code consisting of 9 alphanumeric characters. The details of the numbering scheme are in APPENDIX A.

6.9.8 Credit Requirement for Programmes

The total number of credits that a student earns during the period of study is called the total credits. For the successful completion of the B.E/B.Tech Programme, a regular student must earn 169 credits (varies with the programme) in minimum of eight semesters, while a lateral-entry student must earn 127 credits in a minimum of six semesters.

7. DURATION OF THE PROGRAMMES

A student is normally expected to complete the B.E / B.Tech. Programme in 4 years i.e 8 semesters, but in any case (including authorized break of study on one year) not more than 7 years i.e. 14 Semesters (vide clause 18).

A Lateral entry student is normally expected to complete the B.E. / B.Tech programme in 3 years (6 semesters), but in any case (including authorized break of study of one year) not more than 6 years i.e. 12 semesters. The duration of B.E. / B.Tech programme for a lateral entry student shall be three academic years with semester pattern. The courses of study for the lateral entry Diploma candidates shall be in accordance with the prescribed syllabus of third to eighth semesters of the full time four year B.E. / B.Tech. Degree Programme of the respective branches. The courses of study for the lateral entry science graduates shall be in accordance with the prescribed syllabi of the full time four year B.E. / B.Tech. Degree programme of the respective branches. The additional courses offered will be decided by the respective Chairman, Board of Studies.

Each semester normally consists of 90 working days, including test or 450 hours or 540 periods of each 50 minutes duration. The HOD shall ensure that every course coordinator imparts instruction as per the number of contact periods specified in the syllabus covering the full content of the syllabus for the course being taught.

The total duration for completion of the programme reckoned from the commencement of the first semester to which the student was admitted shall not exceed the maximum duration specified

Due to Pandemic / Abnormal situations the Scheme of Examinations and Evaluation will be followed as per the guidelines issued by the Government of Tamil Nadu and Anna University, Chennai.

The total period for completion of the programme reckoned from the commencement of the first semester to which the candidate was admitted shall not exceed the maximum period specified in this clause irrespective of the period of break of study in order that he/she may be eligible for the award of the degree

For the purpose of regulations, the academic year will be divided into two semesters, the odd semester normally spanning from June to November and the even semester from December to May.

8. COURSE REGISTRATION

Each student, on admission shall be assigned to a Faculty Advisor, who shall advice and counsel the student about the details of the academic programme and the choice of courses considering the student's academic background and career objectives.

In the first semester of study, each student on admission shall register for all the courses prescribed for the first semester in the curriculum.

From the first semester onwards, every student shall enroll for all the courses of the next Semester in the current Semester itself. The enrollment for all the courses of the next semester will commence 10 working days prior to the last working day of the current Semester.

From second semester onwards, the student shall confirm the enrollment by registering for the courses within the first ten working days after the publication of results including revaluation results of the previous semester examinations. However, the student has to register for the courses for which the student has not enrolled, if these are the courses in which the student has failed.

The registration process for the courses offered in the online registration mode in the forthcoming semester, will commence preferably 10 working days prior to the last working day of the current semester.

A department shall offer a course only if a minimum of 10 students register for that course. This minimum number may vary from course to course and shall be specified by the department from time to time.

Students who rejoined the programme after availing permitted Break of Study or Readmitted by DOTE / University need not submit new Enrollment Form, but they have to submit the course registration form. The Transfer and Lateral Entry Students who joined the programme in a particular semester have to submit the course registration form within the first 10 working days after the date of joining.

After registering for a course, a student shall attend the classes, satisfy the attendance requirements, earn Continuous Internal Assessment Marks and appear for the End Semester Examination (ESE) or as specified in the curriculum.

8.1 Credit details for Course Registration

A student has to earn the total credits specified in the curriculum of the respective programme of study, in order to be eligible to obtain the degree. However, if the student wishes, then he/she is permitted to earn more than the total number of credits prescribed in the curriculum.

The number of credits, most students are expected to register for, in a semester, will be about 20 - 30 credits (excluding arrears). so that they complete the programme within the specified duration of the programme. The minimum credits a student can register for, in a regular semester shall be 12 and the maximum credit a student can register is 36 (excluding arrears). Students shall register for project work in the 7th and 8th semester or 8th semester only.

Table 4 : Credit Range

PROGRAMME	PRESCRIBED CREDIT RANGE
B.E. / B.Tech. (Regular)	169
B.E. / B.Tech. (Lateral Entry)	127
B.E. / B.TECH (Honours)	(169 / 127) + 18 Credits

8.2 Flexibility to Add / Drop courses

- **8.2.1** A student has to earn the total number of credits specified in the curriculum of the respective Programme of Study in order to be eligible to obtain the degree. However, if a student wishes, he / she is permitted to earn more than the total number of credits prescribed in the curriculum of the Programme.
- 8.2.2 The students shall undergo the eighth semester courses other than the Project Work in the sixth and seventh semesters, provided they do not have current arrears and have a CGPA of 7.50 and above at the end of Semester IV. The Faculty Advisor, HoD, in consultation with the faculty handling the said courses shall forward the proposal to the CoE for approval at least 4 weeks before the commencement of the sixth semester of the programme. Total numbers of credits of such courses shall not exceed 3.
- 8.2.3 The students should not have standing arrears and have a CGPA of 7.50 and above for registering additional courses. However, the maximum number of credits the student can register in a particular semester cannot exceed 36 credits (Including the CEC, credit transfer from SWAYAM/ NPTEL courses, Re-registration courses, course registered for Honors/Honors with Specialization/ Minor degree and Excluding the courses for which the student has done reappearance registration, value added courses).
- **8.2.4** From the second to final semesters, the student has the option of dropping existing theory courses in a semester during registration. The total number of credits of such courses shall not exceed 6 per semester. The student is permitted to drop the course(s) within 30 days of the commencement of the academic schedule.

8.3 Reappearance Registration / Re-enrollment Registration

- **8.3.1** If a student fails in a Theory (except electives) / Theory with Practical component/ Practical course(s), the student shall do reappearance registration for that course in the subsequent semester and attend end semester examination.
- **8.3.2** If the theory course, in which the student has failed, is a Professional Elective or an Open Elective course, the student may register for the same or any other Professional Elective or Open Elective Course respectively in the subsequent semesters. Such changes can be done only with due approval by the HoD.
- **8.3.3** The student who fails in Project work shall register for the same in the subsequent semester, satisfy attendance requirement, earn continuous assessment marks and appear for the ESE.

- 8.3.4 If a student is prevented from writing ESE due to lack of attendance (overall attendance is below 65%), the student has to rejoin the programme in the next academic year after getting readmission order from DOTE/University. The student shall attend the classes and fulfil the attendance requirements as per clause 8, earn continuous assessment marks and appear for the ESE.
- **8.3.5** B.E. / B. Tech. (Honours) Specialisation in the same discipline, B.E. / B. Tech. (Hons) and B.E. / B. Tech. minor in other specialization

i. B.E. / B.Tech. Honours (Specialisation in the same discipline):

- a. The student should have earned additionally a minimum of 18 credits from a vertical of the same programme.
- b. Should have passed all the courses in the first attempt.
- c. Should have earned a minimum CGPA of 7.50.

ii. B.E / B.Tech. Honours

- a. The students should have earned additional courses (minimum of 18 credits) from more than one vertical of the same programme.
- b. Should have passed all the courses in the first attempt.
- c. Should have earned a minimum CGPA of 7.50.

iii. B.E. / B.Tech. (Minor in other specialisation)

The student should have earned additionally a minimum of 18 credits in any one of the verticals of other B.E/B.Tech programmes.

Students can earn maximum of 6 credits in online mode (SWAYAM platform), out of these 18 credits as approved by Board of Studies

B.E. / B. Tech. (Hons) Specialization in the same discipline, B.E / B.Tech. Honors and B.E. / B.Tech. minor in other specialization degree will be optional for students.

For the categories 6.10.1 (i) to 6.10.1(ii), the students will be permitted to register the courses from V Semester onwards provided the marks earned by the students until III semester should be of CGPA 7.50 and above and cleared all the courses in the first attempt.

For the category 6.10.1 (iii), the students will be permitted to register the courses from Semester V onwards provided the marks earned by the students until Semester III is CGPA 7.50 and above

If a student decides not to opt for Honours, after completing certain number of additional courses, the additional courses studied shall be considered instead of the Professional Elective courses which are part of the curriculum. If the student has studied more number of such courses than the number of Professional Elective courses required as per the curriculum, the courses with higher grades shall be considered for the calculation of CGPA. Remaining courses shall be printed in the grade sheet, however, they will not be considered for calculation of CGPA

If a student decides not to opt for Minor, after completing certain number of courses, the additional courses studied shall be considered instead of Open Elective courses which are part of the curriculum. If the student has studied more number of such courses than the

number of open electives required as per the curriculum, the courses with higher grades shall be considered for calculation of CGPA. Remaining courses shall be printed in the grade sheet. However, they will not be considered for calculation of CGPA.

9. REQUIREMENTS FOR APPEARING FOR CIA, ESE

9.1 A student who has fulfilled the following conditions shall be deemed to be eligible to appear for the CIA - I, CIA - II, CIA - III and ESE. Ideally, every student is expected to attend all the classes and earn 100% attendance. Students who have earned not less than 75% attendance course wise taking into account the number of periods required for that course as specified in the curriculum. Table 5 illustrates the mandatory attendance requirement for CIA - I, CIA - II, CIA - III and ESE.

Table 4: Mandatory Attendance Requirement for CIA - I, CIA - II, CIA - III and ESE

Test / Examination Type	Period of Calculation	Minimum % of attendance required	
CIA - I	First Semester From the date of joining of course to three working days before the start of CIA – I	60%	
V T T T T T T T T T T T T T T T T T T T	Second to Eighth semester From the date of commencement of the class to one week before the start of CIA - IATORE	75%	
CIA - II	From the date of joining (1st semester) / date of commencement of class (2nd to 8th Semester) to one week before the start of CIA - II	75% (for students maintaining 80% or more attendance between CIA - I and CIA - II, but falls short of the 75% cumulative requirement, the requirement may be relaxed if recommended by the AEC)	
CIA - III	From the date of joining (1st semester) / date of commencement of class (2nd to 8th Semester) to one week before the start of CIA - III	75% (for students maintaining 80% or more attendance between CIA - II and CIA - III, but falls short of the 75% cumulative requirement, the requirement may be relaxed if recommended by the AEC)	

ESE	From the date of joining	
	(1 st semester) / date of	
	commencement of class (2 nd to	75%
	8 th Semester) to the last day of	
	instruction	

Every course coordinator is required to maintain an ATTENDANCE AND ASSESSMENT RECORD' for every semester which consists of attendance marked in each Theory / practical/ EEC class etc, the assessment marks and the record of class work (topics covered), separately for each course handled by the course coordinator. This should be submitted to the HoD periodically (at least two times in a semester) for checking the syllabus coverage and the records of assessment marks and attendance. The HoD will affix his/her signature and date after due verification. At the end of the semester, the record should be verified by the HoD who shall keep this document after the approval from the Principal for five years. The records of attendance and assessment of both current and previous semesters should be available for inspection whenever required.

- **9.1.1** A student shall normally be permitted to appear for ESE of the course if he / she has satisfied the attendance requirements (vide Clause 8). He /she is eligible to register for ESE in that semester by paying the prescribed fee.
- 9.1.2 A Candidate who has fulfilled the following conditions shall be deemed to have satisfied the requirements for completion of a semester. Ideally every student is expected to attend all classes of all the courses and secure 100% attendance. However, in order to give provision for certain unavoidable reasons such as Medical / participation in sports, the student is expected to attend atleast 75% of the classes. Therefore, he/she shall secure not less than 75%.
- 9.1.3 However, a candidate who secures overall attendance between 65% and 75% in the current semester due to medical reasons (prolonged hospitalization / accident / specific illness)/Participation in Sports events may be permitted to appear for the current semester examinations subject to the condition that the candidate shall submit the medical certificate/ sports participation certificate attested by the Head of the Institution. The same shall be forwarded to the Controller of Examinations for record purposes.
- **9.1.4** Candidates who secure less than 65% overall attendance and candidates who do not satisfy the clause 8 shall not be permitted to write the ESE and not permitted to move to the next semester. They are required to repeat the incomplete semester in the next academic year, as per the norms prescribed.
- **9.1.5** The students who are consistently good in academics ONLY be considered for the grant of ODL under Co-curricular activities by the competent authorities. The following activities shall be considered for the sanction of ODL:
 - Sports and Games: TIES, Inter Collegiate, Inter Zonal, Inter University, State Level, National Level and Open Tournaments.
 - NCC: Camps and expeditions, NSS camps

- () Cultural Programme at State, National and International Level
- Seminar / Symposia : Paper presentation/Quiz
- Leadership courses organized by other organizations & Alumni Association activities, Association activities, Placement activities.
- Training programs / Internship at industries and Higher learning Institutions
- Personal damage incurred during the extracurricular activities
- The ODL requisition letter shall be forwarded to the Principal through the HoD of the student by the staff-in-charge of the respective activities before completion of every activity.
- The ODL sanctioned letters shall be submitted to the Department Office. The faculty-in-charge of the department office will check the eligibility for the award of attendance at the end of semester and the same may be submitted to DEC for approval.
- 9.1.6 The student should register all the courses of current semester and all the arrear courses in the previous semesters. If any student fails to register and pay the examination fees within the due date, he/she shall not be permitted to attend the ESE. However, he/she will be permitted to continue their studies in the next higher semester, provided that the student satisfies the requirements as stipulated in this clause of this regulation.
- 9.1.7 Those students who are not deemed to have completed the semester with references to the conditions specified above shall undergo the semester again in all the courses in the respective semester during next academic year. He/she shall seek re-admission as per the norms of the affiliating University/DOTE (Directorate of Technical Education).

The days of suspension for a student on disciplinary grounds will be considered as days of absence for calculating the percentage of attendance for each individual course.

10. TEMPORARY BREAK OF STUDY FROM A PROGRAMME

- 10.1 Break of study is normally not permitted. However, if a student intends to temporarily discontinue the programme in the middle of a semester / year for valid reasons (such as Internships, accident or hospitalization due to prolonged ill health) and wishes to re-join the programme in the next academic year, he / she shall apply in advance to the Principal through the HoD, stating the reasons. The application shall be submitted not later than the last date for registering for the ESE. Break of study is permitted only once during the entire period of the degree programme.
- **10.2** The student permitted to re-join the programme after the break shall be governed by the rules and regulations in force, at the time of re-joining.
- **10.3** The duration specified for passing all the courses for the purpose of classification of degree(vide clause 17) shall be increased by the period of such break of study permitted
- **10.4** If a student is detained for want of requisite attendance, academic progress and good conduct, the period spent in that semester shall not be considered as permitted Break of Study and Clause 10 is not applicable for such cases.

11. ASSESSMENT PROCEDURES FOR AWARDING MARKS

All B.E. / B.Tech. Programmes consists of different categories of courses as mentioned in table 5. Appearance in ESE is mandatory for all courses excluding the courses for which only continuous assessment is recommended as mentioned in table 5.

Performance in each course of study shall be evaluated based on (i) Continuous assessments throughout the semester and (ii) ESE at the end of the semester. (i.e.) Each course shall be evaluated for a maximum of 100 marks as shown below:

S. No.	Category of course	CIA	ESE	
1.	Theory	40	60	
2.	Theory cum Practical	50	50	
3.	Practical	60	40	
4.	Project Work	40	60	
5.	5		fered by SWAYAM / NPTEL I be directly considered	
6.	All CEC Courses (Except Practical Courses and Project Work)			
7.	Program #) Professional Certificate Courses *		_	
8.				

Table 5 : Categories of Courses

Students can earn maximum of 6 credits in online mode (SWAYAM platform), out of these 18 credits as approved by Board of Studies.

B.E. / B. Tech. (Hons) Specialization in the same discipline, B.E. / B.Tech. Honors and B.E. / B.Tech. minor in other specialization degree will be optional for students.

For the categories 6.10.1 (i) to 6.10.1 (ii), the students will be permitted to register the courses from V Semester onwards provided the marks earned by the students until III semester should be of CGPA 7.50 and above and cleared all the courses in the first attempt.

For the category 6.10.1 (iii), the students will be permitted to register the courses from Semester V onwards provided the marks earned by the students until Semester III is CGPA 7.50 and above

If a student decides not to opt for Honours, after completing certain number of additional courses, the additional courses studied shall be considered instead of the Professional Elective courses which are part of the curriculum. If the student has studied more number of such courses than the number of Professional Elective courses required as per the curriculum, the courses with higher grades shall be considered for the calculation of CGPA. Remaining courses shall be printed in the grade sheet, however, they will not be considered for calculation of CGPA.

If a student decides not to opt for Minor, after completing certain number of courses, the additional courses studied shall be considered instead of Open Elective courses which are part of the curriculum. If the student has studied more number of such courses than the number of open electives required as per the curriculum, the courses with higher grades shall be considered for calculation of CGPA. Remaining courses shall be printed in the grade sheet. However, they will not be considered for calculation of CGPA.

11.1 Assessment for Theory Courses Including Mandatory Courses

Theory Courses including mandatory courses are to be assessed out of 100 marks, the maximum marks for CIA is fixed as 40 and the ESE carries 60 marks.

The ESE for theory courses including mandatory courses will be of 3 hours duration and shall normally be conducted for a maximum of 100 marks during the Odd and Even Semesters. Every student should appear for the ESE for all the courses excluding the courses for which only continuous assessment is recommended.

A minimum of two tests would be conducted in a day (in the case of tests and they would be of two hours duration each) students will have two hours of coaching session followed by the CIA. In case a student misses the assessment due to medical reasons (hospitalization / accident / specific illness) or due to participation in the College / University / State / National / International level academic and sports events with prior permission from the HOD, a Reassessment may be given at the end of the semester after getting approval from the HOD through the Course Coordinator concerned.

To arrive the Continuous Assessment Marks, the following guidelines should be followed.

CIA I (100 Marks)		CIA II (100 Marks)		CIA III (100 Marks)		Total
Individual Assignment / Case Study / Seminar / Mini project	Written Test	Individual Assignment / Case Study / Seminar / Mini project	Written Test	Individual Assignment / Case Study / Seminar / Mini project	Written Test	Continuous Assessment Marks
40	60	40	60	40	60	300*

Table 6: Theory Courses: Continuous Assessment Marks

A minimum of three CIA will be conducted as a part of continuous assessment during the semester by the respective department. Each Continuous assessment is to be conducted for 100 marks and will have to be distributed in two parts viz., Individual Assignment/Case study/ Seminar/Mini project and Test with each having a weightage of 40% and 60% respectively. The tests shall be in written mode. The total Continuous assessment marks of 300 shall be converted into a maximum of 40 marks and rounded to the next integer.

^{*}The weighted average shall be converted into 40 marks for Internals

11.2 Assessment for Practical Courses

For practical including virtual practical Courses, out of 100 marks, the maximum marks for CIA is fixed as 60 and the ESE carries 40 marks.

Every practical exercise / experiment shall be evaluated (as per the rubrics approved by the class committee) based on conduct of experiment / exercise and records. There shall be at least one model test. The criteria for arriving at the CIA marks of 60 is as follows

Table 7: Practical Courses: Continuous Internal Assessment Marks:

Continuous Assessment (100 Marks)*	
Evaluation of Laboratory experiment, results & Record	Test
75	25

^{*}Continuous Assessment marks shall be converted into 60 marks

The ESE for practical courses shall be of 3 hours duration and normally be conducted for a maximum of 100 marks during the odd and Even Semesters.

11.3 Assessment for Theory with Practical Courses

Weightage of Continuous Assessment and end semester examination marks will be 50% each. The distribution of marks for the theory and laboratory components in the Continuous Assessment and end semester examination for different types of courses are provided in the table 8.

Table 8: Theory Courses with Practical Component: Continuous Assessment Marks

L	т	Р	РС	Continuous Internal Assessment			ESE
_	'			I	II	III	LGL
1	0	4	3	Laboratory (15%)	Laboratory (15%)	Theory (20%)	Laboratory only (50%)
1	0	2	2	Laboratory (15%)	Laboratory (15%)	Theory (20%)	Laboratory only (50%)
2	0	2	3	Theory (15%)	Theory (15%)	Laboratory (20%)	Theory (25%) Laboratory (25%)
3	0	2	4	Theory (15%)	Theory (15%)	Laboratory (20%)	Theory (35%) Laboratory (15%)
2	0	4	4	Theory (15%)	Theory (15%)	Laboratory (20%)	Theory (15%) Laboratory (35%)

The procedure for the conduct of Continuous Assessment for theory and laboratory components shall be as per the clause 10.1 and 10.2 respectively. The weighted average shall be converted into 50 marks for Continuous Internal Assessment.

11.4 Assessment for Project Work

The Project work such as mini project and final year project shall be carried out under the supervision of a faculty in the department concerned.

The students who completed their final semester courses (except project work) in advance, shall be permitted to carry out their final semester Project Work for six months in an industry/research organization on the recommendations of the HoD. In such cases the approval should be obtained from the industry concerned, the project work shall be jointly guided by a supervisor of the department and an expert as joint supervisor from the respective organization. The student shall be instructed to meet the supervisor periodically and to attend the review committee meetings and shall submit attendance particulars from the joint supervisor for evaluating the progress

For Project Work, out of 100 marks, the maximum marks for CIA is fixed as 40 and the ESE (Project Report evaluation and Viva-Voce examination) carries 6 0 marks. Project work may be carried out by a single student or a group of students (not exceeding 4).

There shall be three reviews during the semester. The student shall make presentation on the progress made by him / her before the "Project Review Committee". The total marks obtained in the three reviews shall be reduced for 40 marks and rounded to the next integer. The HoD shall constitute a "Project Review Committee" for each Programme. There shall be a minimum of three members in the Review Committee. The Project Guide will be one of the members of the Review Committee.

The student(s) is expected to submit the Project Report on or before the notified date. The ESE for Project Work shall consist of evaluation of the final Project Report submitted by the student(s) of the Project group and viva-voce examination by an external examiner and internal examiner.

The project report shall carry a maximum of 20 marks. The project report shall be submitted as per the approved guidelines as given by the CoE. Same marks shall be awarded to every student within the project group for the project report. The viva-voce examination shall carry 40 marks. Marks are awarded to each student of the project group is based on the individual performance in the viva- voce examination.

The CIA and ESE marks for Project Work and the Viva-Voce Examination will be distributed as indicated below.

Continuous Internal Assessment End Semester Examinations Marks (60) Marks (40) Review I Review II Review III Project Report Viva-Voce Examination Internal External Internal External 10 15 15 10 10 20 20

Table 9: Project Work: CIA and ESE

The last date for submission of the project report is on the last working day of the semester. If a student fails to submit the project report on or before the specified deadline or the student has submitted the project report but did not appear for the viva-voce examination, it will be considered as fail in the Project Work and the student shall re-register for the same in the subsequent semester.

11.5 Interdisciplinary Project

For the final year Mini/ main project, students may be allowed to do interdisciplinary projects. The interdisciplinary project team consists of 4 members in a Team, consisting 3 students from 3 different branches or 4 students from same branch. First Project Guide shall be allotted from parent department and the second members shall be allotted from the respective domain (other department). The CIA of the project will be carried out by the Interdisciplinary Project Review committee by the respective departments. The Project Reviews, CIA Marks and ESE marks will be same as the Regular Project. Interdisciplinary Project Review Committee will be constituted by the CFRD Head and approved by the principal.

Table 10: Interdisciplinary Project: Review Committee Constitution

Department X	Project Guide nominated by the HoD
Department Y	One faculty nominated by the respective HoD

The weightage for the project guides and project review committee members to award Continuous Assessment marks is indicated below.

Table 11: Interdisciplinary Project : CIA Marks

Project Guide	Member(s)	
50%	50%	

The ESE marks will be distributed as indicated below.

Table 12: Interdisciplinary Project : ESE Marks

Report Evaluation (20 Marks)	Viva - Voce (40 Marks)		
External Examiner : 1	: 1 External Examiner : 1 External Examiner :		
20 Marks	20 Marks	10 Marks	

Internal and External Examiners are from the two different departments (X & Y) of the students.

11.6 Assessment for Industrial Training / Practical Training / Internship

The Industrial training / Practical Training / Internship shall carry 100 marks and shall be evaluated through CIA only. At the end of Industrial training / Practical Training / Internship, the student shall submit a detailed report including attendance on the training undergone and a certificate from the organization concerned. The evaluation will be made based on this report and a Viva-Voce Examination, conducted internally by a three-member Departmental

Evaluation Committee constituted by the HoD consisting of Programme Coordinator, Faculty Advisor concerned and Senior Faculty. The evaluation report duly signed by the departmental evaluation committee and HoD shall be submitted to the office of the CoE.

11.7 Assessment for Professional Certificate Courses

The Seminar / Case Study shall carry 100 marks and shall be evaluated through CIA only. Every student is expected to present a minimum of 2 seminars per semester before the evaluation committee and for each seminar, marks can be equally apportioned. A three member committee appointed by the Head of the Department, consisting of the course coordinator and two experts from the Department, will evaluate the seminar and at the end of the semester, the marks shall be consolidated and taken as the final mark. The evaluation shall be based on the seminar paper (40%), presentation (40%) and response to the questions asked during presentation (20%).

11.8 Assessment for Value Added Courses

The Value Added Courses shall carry 100 marks and shall be evaluated through Continuous Assessments only. Two assessments shall be conducted during the Semester by the department concerned. The total marks obtained in the tests shall be reduced to 100 marks and rounded off to the nearest integer. The HOD may identify a faculty member as Coordinator for the Course. The Departmental Consultative committee consisting of the HOD, staff handling the course, Programme Coordinator and a Senior Faculty member nominated by the HOD shall monitor the evaluation process.

The Value Added Courses shall carry 100 marks and shall be evaluated through Continuous Assessments only. Two assessments shall be conducted during the Semester by the department concerned. The total marks obtained in the tests shall be reduced to 100 marks and rounded off to the nearest integer. The HOD may identify a faculty member as Coordinator for the Course. The Departmental Consultative committee consisting of the HOD, staff handling the course, Programme Coordinator and a Senior Faculty member nominated by the HOD shall monitor the evaluation process. The B.E. /B.Tech. Candidates who enrolled for value added courses have to earn minimum of 75% attendance, failing which the registration for courses will be cancelled.

11.9 Assessment for SWAYAM/NPTEL Courses

The students may be permitted to credit online courses which are offered through SWAYAM/NPTEL platform with the approval of BoS concerned (vide Clause 5.9.4) The course shall carry 100 marks and the marks awarded by the SWAYAM/NPTEL shall be directly considered for grading of the course. No grades shall be awarded for the attendance in the grade sheet for the online course. The attendance requirement as mentioned in Clauses 8 of Regulations 2023 is not applicable for the SWAYAM/NPTEL courses.

11.10 Research Publication

The student can register for the Research Publication as a value added course of respective credits with the approval of BoS concerned. Maximum of two students can form a team under the guidance of a faculty member and complete the publication in SCI / SCI

expanded / SCOPUS indexed / UGC Care list. Credits for the publication will be awarded as mentioned in Table 13. The students are not allowed for credit transfer for the research publication. The research publication completed in a semester during the course of study is eligible for including in the grade sheet in the immediate next EVEN / ODD by registering it.

Table 13: Research Publication: Award of Grade

SI.No	Category of Journal	Credits
1.	One Research Publication in SCI/SCI-Expanded Journal	3
2.	One Research Publication in SCOPUS indexed Journal	2
3.	One Research Publication in UGC Care list Journal	1

12. MARKS DISTRIBUTION

12.1 Question paper pattern

Table 14: End Semester Examinations

1 Mark (Objective or any type)	2 Marks	2 Marks 13 Marks				
15	10	5 (Either or Type)	100			
THE WAR THE WA	For Engineering Graphics only					
	20 Marks Total Marks					
出	5 (Either or Type) RE					

13. PASSING REQUIREMENTS

- **13.1** A student who secures not less than 50% of total marks prescribed for the course [CIA + ESE] with a minimum of 45% of the marks prescribed for the ESE, shall be declared to have passed the course and acquired the relevant number of credits. This is applicable for theory, theory with practical component and practical courses (including project work).
- 13.2 If a student fails to secure a pass in a theory course / theory with practical component / practical course (except electives), the student shall register and appear only for the end semester examination in the subsequent semester. In such case, the CIA marks obtained by the student in the first appearance shall be retained and considered valid for all subsequent attempts till the student secures a pass. However, from the third attempt onwards if a student fails to obtain pass marks (CIA + ESE), then the student shall be declared to have passed the examination if he/she secures a minimum of 50% marks prescribed for the end semester examinations alone.
- **13.3** If the course, in which the student has failed, is a Professional Elective or Open Elective course, the student may be permitted to register for the same or any other elective course in the subsequent semesters.
 - If any other Professional Elective or Open Elective course is opted by the student, the previous registration is cancelled and henceforth it is to be considered as a new Professional Elective or

Open Elective course. The student has to register and attend the classes, earn the continuous assessment marks, fulfill the attendance requirements as per clause 7 and appear for the ESE.

- **13.4** If a student fails to secure a pass in project work, the student shall register for the course in the subsequent semester/when offered next and repeat the course (vide clause 7.3.3).
- **13.5** The passing requirement for the courses which are assessed only through purely internal assessments (CEC courses except Project Work and practical), is 50% of the internal assessment (continuous assessment) marks only

13.6 Valued Answer Script review by the students

All the students are allowed to review their valued answer scripts with the faculty in-charge of the course on the specified date (usually the reopening day). Any discrepancies in the valuation can immediately be brought to the notice of the CoE through concerned HoD.

13.7 Revaluation

A student can apply for revaluation in a theory course within 2 working days from the date of review of valued answer scripts by the students on payment of a prescribed fee along with prescribed application to the CoE through the HoD. The CoE will arrange for the revaluation and the following procedure is followed in awarding Grade Points after revaluation:

- i. If there is a change from fail to pass for a Candidate in a Course, Grade Point is awarded as per the applicable (relative/absolute) grading.
- ii. If a passed candidate in a course obtains more marks after revaluation, Revised Grading is used only when the candidate gets Higher Grade, otherwise no change in the grade awarded before the revaluation.

The results will be intimated to the student concerned through the HoD within 5 working days from the last date of application of revaluation. Revaluation is not permitted for practical course, practical component of theory with practical component courses and project work.

13.8 Photocopy

Photo Copies of answer script for theory subjects can be obtained from the office of the Controller of Examinations on payment of a prescribed fee specified for this purpose through proper application.

13.9 Challenge revaluation

Challenging the revaluation is permitted for those students who have applied for photocopy of answer script. The copy of the answer script is to be valued by a competent authority and the valued script should be submitted to the office of the COE along with prescribed fee for challenging the revaluation within 2 working days after the declaration of the Re-valuation results.

14. AWARD OF LETTER GRADES

14.1 The award of grades will be decided based on relative grading principle. The relative grading is applicable to ONLY those students who have passed the examination as per the passing requirements enumerated above (vide clause 12). For those students who have not passed the examination, Reappearance (U) shall be awarded as shown in the below Table 15.

For those students who have passed the course, the relative grading shall be done. The marks of those students who have passed only shall be considered for relative grading. The evolved relative grading method normalizes the results data using the BOX-COX transformation method and computes the grade range for each course separately and awards the grade to each student. For a given course, if the students' strength is greater than 30, the relative grading method shall be adopted. However, if the students' strength is less than 30 then the absolute grading shall be followed with the grade range as specified below.

Table 15: Grades and Range of Marks

0	A+	Α	B+	В	С	RA
91 - 100	81 - 90	71 - 80	61 - 70	56 - 60	50 - 55	< 50

The performance of a student shall be reported using letter grades, each carrying certain points as detailed below.

Table 16: Grades and Grade Points

LETTER GRADE	GRADE POINTS	RESULT			
O (Outstanding)	10				
A+ (Excellent)	9				
A (Very Good)	8	PASS			
B+ (Good)	7	FAGG			
B (Average)	COIMBATORE	>			
C (Satisfactory)	5				
U (Re-appearance)	0	RA (Re-appearance)			
SA (Shortage of Attendance)	0	RC (Repeat Course)			
WD (Withdrawal)	0	EA (Extended Appearance)			
AB (Absent)	0	RA (Re-appearance)			
WH (Withheld)	0	RA (Re-appearance)			

A student is deemed to have passed and acquired the corresponding credits in a particular course if he/she obtains any one of the following grades: "O", "A+", "A", "B+", "B", "C". 'SA' denotes shortage of attendance and hence prevented from writing the ESE. 'SA' will figure both in the Grade Sheet as well as in the Result Sheet.

"U" denotes that the student has failed to pass in that course. "WD" denotes withdrawal from the exam for the particular course. WH denotes the result withheld for the particular course. The grades U,WD and WH will figure both in the Grade Sheet as well as in the Result Sheet. In both cases, the student has to appear for the ESE.

If the grade U/AB is given to the courses which are evaluated through CIA and ESE, is not required to satisfy the attendance requirements, but has to appear for the end semester examination and fulfill the passing requirements to earn a pass in the respective courses.

If the grade U/AB is given to the courses which are evaluated only through Continuous assessment, the student shall register for the course again in the subsequent semester, fulfill the passing requirements to earn pass in the course. However, attendance requirement need not be satisfied.

15. METHODS FOR REDRESSAL OF GRIEVANCES IN EVALUATION

Students who are not satisfied with the grades awarded in the ESE of Theory for regular and arrear exams can seek redressal as illustrated in Table 17

Table 17: Grievance Redressal Mechanism

SI. No.	Redressal Sought	Methodology					
	Redressal Sought	Regular Exam	Arrear Exam				
1.	Revaluation	 Apply for viewing of answer revaluation after course ex 	r booklet and then apply for pert recommendation				
2.	Challenge of Evaluation	 Apply for viewing of answer booklet and then apply for revaluation after course expert recommendation. Next apply for challenge of evaluation 					
Note : Al	Note : All applications to be made to COE along with the payment of the prescribed fee.						

Challenge of Evaluation – Flow Process

Table 18 : Challenge of Evaluation – Flow Process

Step 1	A student can make an appeal to the CoE for the review of answer scripts after paying the prescribed fee
Step 2	CoE will issue the viewing of answer scripts to the student
Step 3	The faculty who had handled the subject will evaluate the script and HoD will recommend.
Step 4	A committee consisting of 2 evaluators appointed by CoE will review and declare the result.
Step 5	If the result is in favour of the student, the fee collected will be refunded to the student.
Step 6	The final mark will be announced by CoE.

16. Grading System for Mandatory Courses

Mandatory Courses are courses that are required to be completed to fulfill the degree requirements (e.g. Life skills, Environmental science, etc.). They are normally non – credit based. These courses will not be taken in to consideration for the GPA / CGPA calculations. Each of these courses is assessed continuously and internally for a total mark of 100. The pass mark is 50%. Students, who fail to pass this course, are required to repeat the course, when offered next.

16.1 For mandatory non-credit courses the student must satisfy the minimum attendance requirement & passing criteria as specified for the course. These courses do not carry credits but needs to be completed to fulfill the degree requirements.

16.2 For the mandatory non-credit courses student completing the course will be awarded Pass grade (P) grade and those who fail to satisfy the attendance requirement or fail to satisfy the minimum passing requirement of 50% marks, will be awarded Fail (F) grade and the student must re-register for the course when it is offered next.

16.3 Grade Sheet

After the results are declared, grade sheets will be issued to each student, which will contain the following details:

- The College Name and Affiliating University.
- The list of courses registered during the semester and the grades scored.
- The Grade Point Average (GPA) for the semester.
- The Cumulative Grade Point Average (CGPA) of all courses registered from first semester onwards.
- On completion of a semester, each student is assigned a GPA which is computed as below for all courses registered for, by the student during that semester.

$$\bigcirc \qquad \mathsf{GPA} = \frac{\sum (\mathsf{C}_{\mathsf{i}} \times \mathsf{GP}_{\mathsf{i}})}{\sum \mathsf{C}_{\mathsf{i}}}$$

where C_i is the credit for a course in that semester and GP_i is the Grade Point earned by the student for that course. The **SGPA** is rounded off to two decimals.

The overall performance of a student at any stage of the Degree programme is evaluated by the **CGPA** up to that point of time.

$$CGPA = \frac{\sum (C_i \times GP_i)}{\sum C_i}$$

where C_i is the credit for each course in each of the completed semesters at that stage and GP_i is the grade point earned by the student for that course. The CGPA is rounded off to two decimals.

16.4 Formula for Calculating Percentage

CGPA
$$x 9.5 = \%$$
 of Marks

17. ELIGIBILITY FOR THE AWARD OF DEGREE

A student shall be declared to be eligible for the award of the B.E. / B.Tech. Degree provided the student has

- i. Successfully gained the required number of total credits as specified in the curriculum corresponding to the particular programme within the stipulated time.
- ii. Successfully completed the course requirements, appeared for the ESE and passed all the subjects prescribed in all the 8 semesters within a maximum period of 7 years and 6 years in the case of Lateral Entry reckoned from the commencement of the first (third in the case of Lateral Entry) semester to which the candidate was admitted.
- iii. Successfully passed any additional courses prescribed by the Academic council

KIT - Kalaignarkarunanidhi Institute of Technology

R - 2023-

- iv. Successfully completed the NCC / NSS / NSO / YRC requirements if any.
- v. Successfully passed any additional courses prescribed by the Department & concerned whenever readmitted under regulations 2023 (R23) (vide Clause 3.3)
- vi. No disciplinary action pending against the student.
- vii. The award of Degree must have been approved by the Academic Council.

17.1 Classification of the Degree Awarded

17.1.1 First Class with Distinction

Degree (i)	Duration of programme (ii)	Duration permitted (iii)	Additional credits above the requirement of curriculum (iv)	CGPA (v)	Pass in (vi)	Break of study (vii)	Prevention due to lack of attendance	Withdrawal from writing ESE (viii)
B.E. / B.Tech. (Regular)	4 years	5 years	-	8.50	First attempt	One year authorized break of study included in the Duration permitted (iii)	Not permitted	Will not be considered as an attempt
B.E. / B.Tech. (Lateral Entry)	3 years	4 years	K BEY	8.50	First attempt	One year authorized break of study included in the Duration permitted (iii)	Not permitted	Will not be considered as an attempt
B.E. / B.Tech. (Honours) Specialisation in the same discipline	3 / 4 years (Lateral entry, Regular, respectively)	4 / 5 years (Lateral entry, Regular, respectively)	18 credits from any one vertical of the same programme	8.50	First attempt	One year authorized break of study included in the Duration permitted (iii)	Not permitted	Will not be considered as an attempt
B.E. / B.Tech. (Honours)	3/4 years (Lateral entry, Regular, respectively)	4/5 years (Lateral entry, Regular, respectively)	18 credits from more than one verticals of the same programme	8.50	First attempt	One year authorized break of study included in the Duration permitted (iii)	Not permitted	Will not be considered as an attempt
B.E. / B.Tech. minor in other specialisation	3/4 years (Lateral entry, Regular, respectively)	4/5 years (Lateral entry, Regular, respectively)	18 credits from any one vertical of the other programme	8.50	First attempt	One year authorized break of study included in the Duration permitted (iii)	Not permitted	Will not be considered as an attempt

17.1.2 First Class

Degree (i)	Duration (ii)	Duration permitted (iii)	Additional credits (iv)	CGPA (v)	Pass in (vi)	Break of study (vii)	Prevention due to lack of attendance	Withdrawa I from writing examination (viii)
B.E. / B.Tech. (Regular)	4 years	5 years	-	6.50	-	One year authorised break of study included in the Duration permitted (iii)	Included in the Duration permitted (iii)	-
B.E. / B.Tech. Lateral Entry	4 years	5 years	-	6.50	-	One year authorised break of study included in the Duration permitted (iii)	Included in the Duration permitted (iii)	-

B.E. / B.Tech. (Honours) Specialisation in the same discipline	3 / 4 years (Lateral entry, Regular, respectively)	4 / 5 years (Lateral entry, Regular, respectively)	18 credits from any one vertical of the same programme	7.50	First attempt	One year authorised break of study included in the Duration permitted (iii)	Not permitted	Will not be considered as an attempt
B.E. / B.Tech. (Honours)	3/4 years (Lateral entry, Regular, respectively)	4/5 years (Lateral entry, Regular, respectively)	18 credits from more than one verticals of the same programme	7.50	First attempt	One year authorised break of study included in the Duration permitted (iii)	Not permitted	Will not be considered as an attempt
B.E. / B.Tech. minor in other specialisation	3/4 years (Lateral entry, Regular, respectively)	4/5 years (Lateral entry, Regular, respectively)	18 credits from more than one verticals of the other programme	6.50	-	One year authorised break of study Included in the Duration permitted (iii)	Included in the Duration permitted (iii)	-

18. PROVISION FOR WITHDRAWAL FROM EXAMINATION

- 18.1 Astudent may, for valid reasons, (medically unfit / unexpected family situations / sports approved by Head of the Institution) be granted permission to withdraw from appearing for the End Semester Examination in any course or courses in ANY ONE of the semester examinations during the entire duration of the degree programme. The application shall be sent to COE through the Head of the Institutions with required documents.
- 18.2 Withdrawal application is valid if the student is otherwise eligible to write the examination (Clause 10) and if it is made within TEN days after the date of the examination(s) in that course or courses and recommended by the Head of the Institution and approved by the Controller of Examinations. For a student to withdraw from a course / courses, he/she should have registered for the course, fulfilled the attendance requirements (vide clause 10) and earned continuous assessment marks.
- **18.3** Notwithstanding the requirement of mandatory TEN working days notice, applications for withdrawal for special cases under extraordinary conditions will be considered on the merit of the case.
- **18.4** If a student withdraws from writing end semester examinations for a course or courses, he/she shall register for the same in the subsequent semester and write the end semester examination(s).
- 18.5 If a student applies for withdrawal from Project Work, he/she will be permitted for the withdrawal only after the submission of project report before the deadline. However, the student may appear for the viva voce examination within 30/60 days after the declaration of results for Project Work and the same shall not be considered as reappearance.
- **18.6** Withdrawal shall not be considered as an appearance for deciding the eligibility of a student for First Class with Distinction.
- **18.7** Withdrawal is permitted for the ESE in the final semester as per Clause 7.1.

19. BREAK OF STUDY FROM A PROGRAMME

- **19.1** A student is permitted to go on break of study for a single break of one year only.
- **19.2** The student can apply for break of study in advance, in any case, not later than the last date of the first assessment period. The application duly filled by the student shall be submitted through the HoD with the approval of the Principal.

- 19.3 The students permitted to rejoin the Programme after break of study / readmission due to lack of attendance, shall be governed by the curriculum and Regulations in force at the time of rejoining. The students rejoining in new regulations shall apply in the prescribed format through HoD at the beginning of the readmitted semester itself for prescribing additional/equivalent courses, if any, from any semester of the regulations in-force, so as to bridge the curriculum in-force and the old curriculum.
- 19.4 The total period for completion of the programme reckoned from, the commencement of the first semester to which the student was admitted shall not exceed the maximum period specified in Clause 6 irrespective of the period of break of study in order that the student may be eligible for the award of the Degree (vide Clause 16).
- 19.5 In case there is any period of break of study more than the permitted duration of break of study, the student shall be permitted to continue the Programme only if the approval is obtained from the Director of Technical Education / University through the concerned HoD / Principal before the end of the Semester in which the student has taken break of study.
- **19.6** If a student has not reported to the department for a period of two consecutive Semesters without any intimation, the name of the student shall be deleted permanently from the college enrollment.
- **19.7** During the break of study period, the students shall pay the prescribed tuition fees failing which the name of the student shall be deleted permanently from the enrollment. Such students are not entitled to seek readmission under any circumstances.

20. RANKING OF A STUDENT

A candidate who qualifies for the degree by passing the examination in all courses of the entire Programme in first attempt within a period of Four or Five consecutive academic years applicable for the students joined after permitted Break of Study from the date of admission to the Programme can be given his/her position in the class as rank. The Rank is determined from IIIrd semester to VIIIth semester end semester examination CGPA. Students transferred from other institutions to KIT in IIIrd Semester and Lateral entry students are eligible for rank. Students transferred from other institutions beyond IIIrd Semester and students with history of arrears during the entire programme are not eligible for rank.

21. PROCEDURE FOR USING SCRIBE

If a candidate is physically handicapped (in case of accidents / ill health) at the time of examination, he/she may be permitted to use a scribe to write the examination. The compensatory (additional) time should be half hour for three hour duration of examination. The Scribe shall be a non-engineering student / graduate.

22. FACULTY MENTOR

To help the students in palnning their courses of study and for general advice on the academic matters, the HoD will attach a certain number of students (maximum 25) to a faculty member of the department. He / She shall function as Faculty Mentor for these students throughout their period of study. The faculty mentor shall,

R - 2023———KIT - Kalaignarkarunanidhi Institute of Technology

- Advice the students in registering and reappearance registering of courses
- Monitor their attendance, academic progress and discipline of the students
- Ounsel periodically or during the faculty mentor meeting scheduled in the class time table.
- Inform the students about the various facilities and activities available to enhance the student's curricular and co-curricular activities
- (i) If necessary, the faculty mentor may also discuss with or inform the parents about the progress of the students through HoD or in Parent-Teacher meeting.

23. CLASS COMMITTEE

The objective of the Class Committee is to improve the teaching-learning process.

The functions of the class committee include:

- Resolving difficulties experienced by students in the classroom and in the laboratories.
- O Clarifying the regulations of the degree programme and the details of rules therein.
- O Discussing the progress of academic schedule and deviations if any.
- Evaluating the performance of the students of the class after each test and finding the ways and means of improvement.
- Every class in first year of study shall have a class committee consisting of faculty members who are teaching in that class, student representatives
- Oross section of students from boys and girls and a chairperson who is a faculty not handling the course for the class.

From III semester onwards, Class committee comprises of all the faculty members who are handling courses in that particular semester and two student representatives from each course. A chairperson who is a faculty not handling course for that particular semester, nominated by the HoD shall coordinate the activities of this committee.

- The class committee shall be constituted by the HoD/Chief mentor on the first week of commencement of the semester.
- The class committee shall meet three times in a semester as specified in the academic calendar.
- ① The Principal may participate in any class committee meeting of the institution
- During these meetings, the representative of the class shall meaningfully interact and express the opinions and suggestions of the other students of the class to improve the effectiveness of the teaching-learning process.
- The Chairperson is required to prepare the minutes of the meeting, signed by the members and submit the same to HoD within five working days of the meeting. HoD will in turn consolidate and forward the same to the Principal, within five working days of the meeting.
- In each meeting, the action taken report of the previous meeting is to be presented by the Chairperson of the class committee.

24. COMMON COURSE COMMITTEE

A theory course handled by more than one teacher shall have a "Common Course Committee" comprising of all teachers teaching that course and few students who have registered for that course. There shall be two student representatives from each batch of that course. One of the

teachers shall be nominated as Course Coordinator by the HOD concerned and duly approved by the Principal

- The first meeting of the Common Course Committee shall be held within fifteen days from ()the date of commencement of the semester. The nature and weightage of the continuous assessments shall be decided in the first meeting, within the framework of the Regulations. Two or three subsequent meetings in a semester may be held at suitable intervals. During these meetings, the student members shall meaningfully interact and express their opinions and suggestions of all the students to improve the effectiveness of the teaching-learning process. It is the responsibility of the student representatives to convey the proceedings of these meetings to the whole batch.
- ()In addition, the "Common Course Committee" (without the student representatives) shall meet to ensure uniform evaluation of continuous assessments after arriving at a common scheme of evaluation for the assessments.

Wherever feasible, the common course committee (without the student representatives) shall also prepare a common question paper for the CIA tests. The question paper for the ESE is common and shall be set by the Course Coordinator in consultation with all the teachers or the external member as appointed by the CoE.

DETAILS OF FACULTY PEDAGOGICAL AND STUDENT ASSESSMENT RECORD 25.

Every teacher is required to maintain a Faculty Record Book/ course file consisting of the following details as shown below;

- Time-table, course syllabus, program outcomes, course outcomes. \bigcirc
- \bigcirc Details of attendance of each student marked in each theory/practical/project work class.
- CIA marks, Details of Assignment/ seminar given, course delivery details, corrective and preventive actions on test performance of students and any other additional details.

The record book should be submitted to the HoD periodically (at least three times in a semester) for checking the syllabus covered, the test marks and attendance. The HoD shall put his/her signature and date in the record book after due verification. At the end of the semester, the record book shall be verified by the Principal who will also ensure safe custody of the document for at least four years. The university or any inspection team appointed by the University/UGC/AICTE may verify the records of attendance.

DISCIPLINE 26.

Every student is required to maintain discipline and decorum both inside and outside the institution campus. They shall follow all the rules and regulations and should not indulge in any activity which can tarnish the reputation of the Institution. The Principal shall refer any act of indiscipline by students to the Discipline and Welfare Committee and other appropriate committees for action.

27. **SPECIAL CASES**

In the event of any clarification in the interpretation of the above rules and relations, they shall be referred to the Standing Committee. The standing committee will offer suitable interpretations/ clarifications/amendments required for special case on such references and get them ratified in the next meeting of the Academic Council. The decision of the Academic Council is final.

ANNEXURE - I

COURSE NUMBERING SCHEME

В	2	3	М	Е	Т	7	0 9	
Programme	Programme Regulation Department Code Course Tyl		Course Type	Semester	Sequence	e Number		

Programme: **Course Type** Bachelor Degree (B.E. / B.Tech) - B T - Theory Masters Degree (M.E. / M.Tech) - M P - Practical / Project / Internship Regulation: E - Elective R - 23O - Open Elective C - Credit **Department Code** N - Online courses AE - Aeronautical Engineering AG - Agricultural Engineering S - Special Electives BT - Bio Technology BM - Bio Medical Engineering Semester CS - Computer Science and Engineering 1 - First Semester EC - Electronics and Communication Engineering 2 - Second Semester EE - Electrical and Electronics Engineering 3 - Third Semester ME - Mechanical Engineering 4 - Fourth Semester AD - Artificial Engineering & Data Science 5 - Fifth Semester CB - Computer Science & Business System 6 - Sixth Semester 7 - Seventh Semester AM - Computer Science & Engineering (AIML) CA - Masters in Computer Application 8 - Eighth Semester MB - Masters in Business Administration CH - Chemistry **Sequence Number** EN - English 00-99 PH - Physics MA - Mathematics MC - Mandatory Course CE - Career Enhancement course

ANNEXURE - II

POLICY ON MALPRACTICES GENERAL

① It shall be the endeavour of all concerned to prevent, control and take remedial action to bring about the occurrences of malpractices to "Zero" in Examinations (both Internal and External), Assignments and in all Academic class works.

R - 2023————KIT - Kalaignarkarunanidhi Institute of Technology

- Therefore, a comprehensive approach to the malady of malpractices has to be adopted to create a mindset of integrity and honesty, and at the same time take sufficiently stern action to make it clear that such attempts are fraught with comparably very high risk.
- In keeping with this stance, the following measures are to be taken by all concerned from class room level to the Examination Halls:

A. PREVENTION

a. Class room level:

All faculty members are to involve themselves in a psychological growth of students by personal example and self-respect and strive towards.t

- Developing a sense of honour in the minds of students so that they look down upon earning undeserved marks.
- (i) Imbibing a sense of self-respect and internal dignity that prevents him/her from succumbing to the temptation of easy marks by cheating.
- Generating an awareness of the risks to their character and career if convicted, while also explaining the process and strict rules and regulations adopted by the educational system to prevent malpractices.
- Taking stern view of copied assignments and attempts at malpractices in internal examinations also merits equal seriousness as semester examinations.
- Setting sufficiently strong deterrent rules in place and regulations like intimation to parents and warning to students in the presence of parents etc. even in case of efforts at malpractices in internal tests and/or repeated acts despite warnings in case of assignments also.

Examination Halls

Detailed instructions on Invigilation, question paper setting and evaluation and such other instructions will be issued for Invigilation, vigilance, which are to be brought to the notice of all students prior to the examinations.

COIMBATORE ___

B. PENAL ACTION FOR MALPRACTICES

All instances of malpractices will be forwarded to the Principal / Chief Superintendents. The offences will be investigated by a Standing Enquiry Committee constituted by Principal, The committee is to summon and give the student an opportunity to present / plead his/her case. The Committee may also summon anybody else, if it so deems necessary for the conduct of enquiry, in the interest of proper investigation and dispensation of the case. The tenure of the committee would be a complete Academic year.

The Committee is to be guided by the following:

- The seriousness of the malpractice, in terms of deviousness, and culpability / criminality of motive.
- The seriousness in terms of effort and degree of deviousness and culpability / criminality of effort.
- Any FIR / Police case that has been registered in the first instance by the Principal/ Chief Superintendent.
- Any other special consideration either mitigating or to the contrary.

C. PENALTY FOR OFFENSES

The penalties awarded will depend on the seriousness of the offence. A list of offences and penalties are placed at **Annexure III**.

The enquiry report with findings and recommendations of the committee are to be forwarded to the Controller who will undertake necessary follow up action. Based on the recommendations of the CoE, the Principal is empowered to award penalties for offences classified as belonging to categories 1 to 7 of the offence table. The cases falling in categories from S.No. 8 onwards are to be put up to the Principal for consideration and award of suitable penalty.

ANNEXURE - III

SI.No.	Nature of Malpractice	Maximum Punishment
1.	Appeal by the candidate in the answer script to show mercy by way of awarding more than deserving marks.	
2.	The candidate writing his/her name in the answer script.	Et
3.	The candidate writing his / her registration number / college name in places other than specified in the answer script	
4.	Any special marking in the answer script by the candidate.	Fine of Rs. 1000/- per subject.
5.	The candidate communicating with neighbouring candidate orally or non-verbally; the candidate causing suspicious movement of his/her body.	
6.	Irrelevant writing by the candidate in the answer script.	
7.	The candidate writing answer on his/her question paper or making use of his/her question paper for rough work.	
8.	The candidate possessing cell phones / programmable calculator(s)/any other electronic storage device(s) gadgets	Invalidating the examination of the particular subject written by the candidate
9.	The candidate possessing any incriminating material(s) (whether used or not). For example: Written or printed materials, bits of papers containing written information, writings on scale, calculator, handkerchief, dress, part of the body, Hall Ticket, etc.	Invalidating the examination of the particular subject written by the candidate.

10.	The candidate possessing cell phone(s)/ programmable calculator(s)/any other electronic storage device(s) gadgets and containing incriminating materials (whether used or not).	Invalidating the examination of the subject concerned and all the theory and the practical subjects of the current semester registered by the candidate.
11.	The Candidate possessing the question paper of another candidate with additional writing on it.	Further the candidate is not considered for revaluation of answer scripts of the
12.	The candidate passing his/her question paper to another candidate with additional writing on it.	arrears-subjects. If the candidate has registered for arrears – subjects only, invalidating the
13.	The candidate passing incriminating materials brought into the examination hall in any medium (hard/soft) to other candidate(s).	examinations of all the arrears – subjects registered by the candidate.
14.	The candidate copying from neighbouring candidate.	
15.	The candidate taking out of the examination hall answer booklet(s), used or unused.	
16.	Appeal by the candidate in the answer script coupled with a promise of any form of consideration.	Eto.
17.	Candidate destroying evidence relating to an alleged irregularity. COIMBATORE	Invalidating the examinations of the subject concerned and all the theory and the practical subjects of the current semester registered by the candidate. Further the candidate is not considered for revaluation of answer scripts of the arrears-subjects. If the candidate has registered for arrears – subjects only, invalidating the examinations of all the arrears – subjects registered by the candidate. Additional Punishment: i. If the candidate has not completed the programme, he/she is debarred from continuing his/her studies for one year i.e., for two subsequent semesters. However the student is permitted to appear for the examination in all the arrears-subjects during the debarred period. ii. If the candidate has completed the programme, he/she is prevented from writing the examinations of the arrears-subjects for two subsequent semesters.

18.	Vulgar / offensive writings by the candidate in the answer script.	Invalidating the examinations of all the theory and practical subjects of the current
19.	The candidate possessing the answer script of another candidate.	semester and all the arrears – subjects registered by the candidate.
20.	The candidate passing his /her answer script to another candidate.	
21.	Involved in any one or more of the malpractices of serial no. 8 to 21 for the second or subsequent times.	Invalidating the examinations of all the theory and practical courses of the current semester and all the arrears- courses
22.	The candidate substituting an answer sheets prepared outside the examination hall for the one already distributed to the candidate.	registered by the candidate. Additional Punishment: i. If the candidate has not completed the programme, he/she is debarred from continuing his/her studies for one year i.e., for two subsequent semesters. However the student is permitted to appear for the examination in all the arrears-subjects during the debarred period. ii. If the candidate has completed the programme, he/she is prevented from writing the examinations of the arrears-subjects for two subsequent semesters.
23.	The candidate indulge in any disruptive conduct including, but not limited to, shouting, assault of invigilator, officials or students using abusive and / or threatening language, destruction of property.	Invalidating the examinations of all the theory and practical courses of the current semester and all the arrears- courses registered by the candidate. Additional Punishment:
24.	The candidate harass or engage others to harass on his/her behalf an invigilator, official, witnesses or any other person in relation to an irregularity by making telephone calls, visits, mails or by any other means.	i. If the candidate has not completed the programme, he/she is debarred from continuing his/her studies for two years i.e., for four subsequent semesters. However the student is permitted to appear for the examination in all the
25.	Candidate possessing any firearm/weapon inside the examination hall.	arrears-subjects during the debarred period. ii. If the candidate has completed the programme, he/she is prevented from writing the examinations of the arrears - courses for four subsequent semesters.

26.	Cases of Impersonation	i. Handing over the impersonator to the
		police with a complaint to take appropriate
		action against the person involved in the
		impersonation by the Chief Supt.
		If a student is found to impersonate
		a 'bonafide student', the impersonating
		student is debarred from continuing his /
		her studies and writing the examinations
		permanently. He/she is not eligible for any
		further admission to any programme.
		Debarring the 'bonafide student' for
		whom the impersonation was done from
		continuing his / her studies and writing the
		examinations permanently. He/she is not
	EYONI	eligible for any further admission to any
	B	programme.

ANNEXURE - IV

Process to Consider the Application for Revocation of Detainment

The process to consider the application for revocation of detainment on account of lack of attendance in 3 or more courses, due to genuine reasons (viz. sports participation, NCC, Medical Grounds etc.) is as follows:

The student submits an application for consideration via a request letter to the CoE,not later than 3 days from the last working day, along with the HoD's recommendation, Class Advisor's report and Mentor's recommendation. A committee consisting of the Principal, CoE, HoD (Respective Department) and HoD's-2 from departments other than the student's own. The committee shall meet within 4 working days, to consider the case. Stakeholders may be called to be present in the meeting as may be required, and Decision arrived at. The decision approved by Principal shall be final.

ANNEXURE - V


Academic Evaluation Committee (AEC)

The committee includes the Principal, CoE, HoD concerned. The committee meets to carry out business related to academic matters which require central decision making and approval viz. retest approval of missed CIA, addressing the feedback collected from the various departments' class committee meetings

Department Evaluation Committee (DEC)

The committee includes HoD (need basis), and a few faculty members of the department from various levels. The committee meets to carry out business related to academic matters that can be addressed within the department viz. course equivalence of common courses for readmitted students; approval of new courses to be offered by the department; consider and approve the credit equivalence of courses offered by industry, review the course offerings; consider the merit of applications involving lack of attendance in PE/OE courses to take up another PE or OE; approve CIAM only courses every semester; approve scheme of assessment for each course; Approval for and Mapping credits of certification courses; approval of list of nationally or internationally recognized professional certification courses with prometric testing.





Curriculum Structure

Sections	Category	Туре	Credits		
	Humanities and Social Sciences including Management Courses	HS	6 - 9		
А	Basic Sciences	BS	17 - 26		
	Basic Engineering Sciences	ES	10 - 29		
В	Professional Core	PC	62 - 87		
С	Professional Elective	PE	15 - 18		
	Open Elective	OE	6 - 12		
D	Project Work	PW	11 - 13		
E	Mandatory Course	MC	0		
	Total Credits	165 - 174			

Curriculum and Scheme of Assessment

(For Students admitted from the Academic Year 2023-24 and onwards)

	Semester - I									
Course	Course Name	СТ	I	nstruc	tional	Hour	s	As	sessm	ent
Code	Oourse Hame		СР	L	Т	Р	С	CIA	ESE	Total
B23IPT101	Induction Programme	HS	-	-	-	-	0	-	-	-
Theory / Theo	Theory / Theory with Practical									
B23ENT101	Professional English	HS	3	2	0	0	2	40	60	100
B23MAT101	Matrices and Differential Calculus	BS	4	3	1	0	4	40	60	100
B23MET101	Engineering Graphics	ES	5	3	2	0	4	40	60	100
B23HST101	தமிழர்மரபு / Heritage of Tamils	HS	1	1	0	0	1	40	60	100
B23PHI101	Engineering Physics	BS	5	3	0	2	4	50	50	100
B23CSI101	C Programming	ES	5	3	0	2	4	50	50	100
	Total credits to be earn	ed					19			

	Semester - II									
Course	Course Name	СТ	I	nstruc	ctional	Hours	s Assessm		sessm	ent
Code	Course Name	CI	СР	L	Т	Р	С	CIA	ESE	Total
Theory / Theo	Theory / Theory with Practical COIMBATORE									
B23MAT201	Integral Calculus and Complex Analysis	BS	4	3		0	4	40	60	100
B23HST201	தமிழரும் தொழில் நுட்பமும் / Tamils and Technology	HS	1	1	0	0	1	40	60	100
B23ECI201	Circuit Analysis	РС	5	3	0	2	4	50	50	100
B23VTI201	Quantum Electronics	РС	5	3	0	2	4	50	50	100
B23CET201	Soft Skills	CEC	2	2	0	0	NC	100	-	100
B23ENI102	Professional Communication	HS	4	3	0	2	4	50	50	100
B23PHI101	Engineering Chemistry	BS	5	3	0	2	4	50	50	100
Practical										
B23MEP101	Engineering Practices Laboratory	ES	4	0	0	4	2	60	40	100
	Total credits to be earn	ed					23			

	Semester - III									
Course	Course Norse	ОТ	I	nstruc	tional	Hours	S	As	ssessment	
Code	Course Name	СТ	СР	L	Т	Р	С	CIA	ESE	Total
Theory / Theory with Practical										
B23MAT301	Graph Theory	BS	4	3	1	0	4	40	60	100
B23CSI301	Python Programming	ES	5	3	0	2	4	40	60	100
B23ECT301	Electronic Circuits	РС	3	3	0	0	3	40	60	100
B23ECT302	Digital Electronics	РС	3	3	0	0	3	40	60	100
B23ECT303	Signals Processing	РС	4	3	1	0	4	40	60	100
B23VTT301	Verilog HDL Programming	РС	3	3	0	0	3	50	50	100
Practical										
B23ECP301	Analog and Digital Circuits Laboratory	РС	4	0	0	4	2	60	40	100
B23VTP301	HDL Programming Laboratory	РС	4	0	0	4	2	60	40	100
	Total credits to be earn	ed					25			

	Sem	ester -	IV	3						
Course	Course Name	СТ	I	nstruc	tional	Hour	5	Assessment		
Code	Course Maine		СР	L	Т	Р	С	CIA	ESE	Total
Theory / Theo	ory with Practical				3 =	1				
B23MAT401	Probability and Random Processes	BS	4	3	1	0	4	40	60	100
B23ECI401	Communication Systems	РС	5	3	0	2	4	40	60	100
B23VTT401	Micro Fabrication	РС	3	3	0	0	3	40	60	100
B23ECT403	Linear Integrated Circuits	РС	3	3	0	0	3	40	60	100
B23VTT401	Quantum Computing	РС	3	3	0	0	3	40	60	100
B23ECT405	Communication Networks	РС	3	3	0	0	3	40	60	100
B23CEP401	Professional Certificate Course-I	CEC	2	0	0	0	1	100	-	100
Practical					•					
B23ECP401	Linear Integrated Circuits Laboratory	PC	4	0	0	4	2	60	40	100
B23VTP401	Quantum Computing Application Laboratory	PC	4	0	0	4	2	60	40	100
	Total credits to be earned									

	Sem	ester -	٧							
Course	Course Norse	СТ	Instructional Hours				S	As	sessm	ent
Code	Course Name	CI	СР	L	Т	Р	С	CIA	ESE	Total
Theory / Theo	Theory / Theory with Practical									
B23ECT501	VLSI Design	РС	3	3	0	0	3	40	60	100
B23VTT501	Testing of VLSI Circuits	РС	3	3	0	0	3	40	60	100
B23VTT502	Embedded Systems	РС	3	3	0	0	3	40	60	100
B23MCT501	Environmental Sciences	МС	3	3	0	0	0	100	-	100
	Professional Elective – I	PE	3	3	0	0	3	40	60	100
	Open Elective – I	OE	3	3	0	0	3	40	60	100
B23CEP501	Professional Certificate Course - II	CEC	2	0	0	2	1	100	-	100
B23CEP502	Summer Internship / NPTEL Online Certification course	CEC	0	-	-	-	1	-	-	-
Practical	EY(NC	10							
B23ECP501	VLSI Design Laboratory	РС	4	0	0	4	2	60	40	100
B23ECP502	Embedded Systems Laboratory	РС	4	0	0	4	2	60	40	100
	Total credits to be earn	ed					21			

	Sem	ester -	VI			1				
Course	Course Name	ОТ	ı	nstruc	ctional	Hour	S	As	sessm	ent
Code	Course Name	СТ	СР	L	Т	Р	С	CIA	ESE	Total
Theory / Theo	ory with Practical				VO					
B23VTT601	Designing with ASICs	РС	3	3	0	0	3	40	60	100
B23VTT602	Solid State Device Modelling	РС	3	3	0	0	3	40	60	100
B23VTT603	Low Power VLSI Design	РС	3	3	0	0	3	40	60	100
B23MCT601	Indian Constitution	МС	3	3	0	0	0	100	-	100
	Professional Elective – II	PE	3	3	0	0	3	40	60	100
	Professional Elective – III	PE	3	3	0	0	3	40	60	100
Practical										
B23VTP601	ASIC CAD Laboratory	РС	4	0	0	4	2	60	40	100
B23VTP602	Solid State Device Modelling Laboratory	PC	4	0	0	4	2	60	40	100
B23ECP603	Mini Project	PW	4	0	0	4	2	40	60	100
	Total credits to be earn	ed					21			



	Sem	ester -	VII							
Course	Oasses Name	ОТ	ı	nstruc	tional	Hour	5	As	sessm	ent
Code	Course Name	СТ	СР	L	Т	Р	С	CIA	ESE	Total
Theory / Theo	ory with Practical									
B23VTT701	AI & ML in CAD Design	РС	3	3	0	0	3	40	60	100
B23VTT702	SoC Design	РС	3	3	0	0	3	40	60	100
B23HST703	Universal Human Value	HS	2	2	0	0	2	40	60	100
	Professional Elective – IV	PE	3	3	0	0	3	40	60	100
	Professional Elective – V	PE	3	3	0	0	3	40	60	100
	Open Elective – II	OE	3	3	0	0	3	40	60	100
Practical	- 1	71	1 ~							
B23ECP701	Project Work Phase – I	PW	4	0	0	4	2	40	60	100
	Total credits to be earn	ed					19			

	Seme	ester - '	VIII			1				
Course	Course Name	СТ	_	nstruc	tional	Hours	8	As	sessm	ent
Code	Course Name	61	СР	L	Т	Р	С	CIA	ESE	Total
Theory / Theo	ory with Practical				O					
	Professional Elective – VI	PE	3	3	0	0	3	40	60	100
	Open Elective – III	OE	3	3	0	0	3	40	60	100
Practical										
B23ECP801	Project Work Phase – II	PW	16	0	0	16	8	40	60	100
	Total credits to be earned 14									

	HUMANITIES AND	SOCIA	L SCIE	NCES	(HS)					
Course	Course Norse	СТ	ı	nstruc	tional	Hours	5	As	sessm	ent
Code	Course Name	CI	СР	L	Т	Р	С	CIA	ESE	Total
Theory / Theo	ory with Practical									
B23IPT101	Induction Programme	HS	-	-	-	-	0	-	-	-
B23ENT101	Professional English	HS	3	3	0	0	2	40	60	100
B23HST101	தமிழா்மரபு / Heritage of Tamils	HS	1	1	0	0	1	40	60	100
B23HST201	தமிழரும் தொழில் நுட்பமும் / Tamils and Technology	HS	1	1	0	0	1	40	60	100
B23ENI102	Professional Communication	HS	4	2	0	2	4	50	50	100
B23HST703	Universal Human Value	HS	2	2	0	0	2	40	60	100
	Total credits to be earn	ed					10			

	BASIC SO	CIENCI	ES (BS	5)						
Course	Course Name	СТ	ı	nstru	ctional	Hours	5	As	sessm	ent
Code	Course Name	СТ	СР	L	Т	Р	С	CIA	ESE	Total
Theory / Theo	ory with Practical			1						
B23MAT101	Matrices and Differential Calculus	BS	4	3	1	0	4	40	60	100
B23PHI101	Engineering Physics	BS	5	3	0	2	4	50	50	100
B23MAT201	Integral Calculus and Complex Analysis	BS	4	3	15	0	4	40	60	100
B23PHI101	Engineering Chemistry	BS	RE ₅	3	0	2	4	50	50	100
B23MAT301	Graph Theory	BS	4	3	1	0	4	40	60	100
B23MAT401	Probability and Random Processes	BS	4	3	1	0	4	40	60	100
	Total credits to be earn	ed					24			

	BASIC ENGINEE	RING S	CIEN	CES (E	S)					
Course	Course Norse	ОТ	I	nstruc	Hours	5	As	sessment		
Code	Course Name	СТ	СР	L	Т	Р	С	CIA	ESE	Total
Theory / Theo	ory with Practical									
B23CSI101	C Programming	ES	5	3	0	2	4	50	50	100
B23MET101	Engineering Graphics	ES	5	3	2	0	4	40	60	100
B23CSI301	Python Programming	ES	5	3	0	2	4	50	50	100
B23MEP101	Engineering Practices Laboratory	ES	4	0	0	4	2	60	40	100
	Total credits to be earned 14									

	PROFESSIO	NAL C	ORE ((PC)						
Course	Course Name	СТ	I	nstruc	tional	Hours	S	As	sessm	ent
Code	Course Name	Ci	СР	L	Т	Р	С	CIA	ESE	Total
Theory / Theo	ory with Practical									
B23ECI201	Circuit Analysis	PC	5	3	0	2	4	50	50	100
B23VTI201	Quantum Electronics	PC	5	3	0	2	4	50	50	100
B23ECT301	Electronic Circuits	PC	3	3	0	0	3	40	60	100
B23ECT302	Digital Electronics	PC	3	3	0	0	3	40	60	100
B23ECT303	Signals Processing	PC	4	3	1	0	4	40	60	100
B23VTT301	Verilog HDL Programming	PC	3	3	0	0	3	50	50	100
B23ECP301	Analog and Digital Circuits Laboratory	PC	4	0	0	4	2	60	40	100
B23VTP301	HDL Programming Laboratory	PC	4	0	0	4	2	60	40	100
B23ECI401	Communication Systems	PC	5	3	0	2	4	40	60	100
B23VTT401	Micro Fabrication	PC	3	3	0	0	3	40	60	100
B23ECT403	Linear Integrated Circuits	РС	3	3	0	0	3	40	60	100
B23VTT401	Quantum Computing	РС	3	3	0	0	3	40	60	100
B23ECT405	Communication Networks	РС	3	3	0	0	3	40	60	100
B23ECP401	Linear Integrated Circuits Laboratory	РС	4	0	0	4	2	60	40	100
B23VTP401	Quantum Computing Application Laboratory	PC	4	0	0	4	2	60	40	100
B23ECP402	Communication Systems Laboratory	РС	RE4	0	0	4	2	60	40	100
B23ECT501	VLSI Design	РС	3	3	0	0	3	40	60	100
B23VTT501	Testing of VLSI Circuits	PC	3	3	0	0	3	40	60	100
B23VTT502	Embedded Systems	РС	3	3	0	0	3	40	60	100
B23ECP501	VLSI Design Laboratory	РС	4	0	0	4	2	60	40	100
B23ECP502	Embedded Systems Laboratory	РС	4	0	0	4	2	60	40	100
B23VTT601	Designing with ASICs	РС	3	3	0	0	3	40	60	100
B23VTT602	Solid State Device Modelling	РС	3	3	0	0	3	40	60	100
B23VTT603	Low Power VLSI Design	РС	3	3	0	0	3	40	60	100
B23VTP601	ASIC CAD Laboratory	РС	4	0	0	4	2	60	40	100
B23VTP602	Solid State Device Modelling Laboratory	PC	4	0	0	4	2	60	40	100
B23VTT701	AI & ML in CAD Design	PC	3	3	0	0	3	40	60	100
B23VTT702	SoC Design	PC	3	3	0	0	3	40	60	100
	Total credits to be Earn	ed					77			



	PROFESSIONA	L ELE	CTIV	ES (P	E)					
Course			I	nstruc	tional	Hours	S	As	sessm	ent
Code	Course Name	СТ	СР	L	Т	Р	С	CIA	ESE	Total
	Professional Ele	ctive –	I (Sen	nester	V)		•		,	
B23PE501	Machine Learning	PE	3	3	0	0	3	40	60	100
B23PE502	Mixed Signal IC Design Testing	PE	3	3	0	0	3	40	60	100
B23PE503	Deep Learning	PE	3	3	0	0	3	40	60	100
B23PE504	Analog IC Design	PE	3	3	0	0	3	40	60	100
B23PE505	MEMS Design	PE	3	3	0	0	3	40	60	100
	Professional Elec	tive –	II (Sen	nester	VI)					
B23PE601	Green Electronics	PE	3	3	0	0	3	40	60	100
B23PE602	Image Processing	PE	3	3	0	0	3	40	60	100
B23PE603	Speech Processing	PE	3	3	0	0	3	40	60	100
B23PE604	Advanced Digital Electronics	PE	3	3	0	0	3	40	60	100
B23PE605	Computer Vision	PE	3	3	0	0	3	40	60	100
	Professional Elec	tive – I	II (Sen	nester	VI)					
B23PE606	IOT Based Systems Design	PE	3	3	0	0	3	40	60	100
B23PE607	Signal Integrity	PE	3	3	0	0	3	40	60	100
B23PE608	Antenna Design	PE	3	3	0	0	3	40	60	100
B23PE609	RFID System Design and Testing	PE	3	3	0	> 0	3	40	60	100
B23PE610	Optical Communication & Networks	PE	RE3	3	0	0	3	40	60	100
	Professional Elect	tive – ľ	V (Sen	nester	VII)					
B23PE701	Foundation of Robotics	PE	3	3	0	0	3	40	60	100
B23PE702	Human Assist Devices	PE	3	3	0	0	3	40	60	100
B23PE703	FPGA Based System Design	PE	3	3	0	0	3	40	60	100
B23PE704	Brain Computer Interface and Applications	PE	3	3	0	0	3	40	60	100
B23PE705	Wireless Broad Band Networks	PE	3	3	0	0	3	40	60	100
	Professional Elec	tive - \	/ (Sen	nester	VII)					
B23PE706	Micro and Precision Engineering	PE	3	3	0	0	3	40	60	100
B23PE707	IoT Processors	PE	3	3	0	0	3	40	60	100
B23PE708	Wireless Sensor Network Design	PE	3	3	0	0	3	40	60	100
B23PE709	Industrial IoT and Industry 4.0	PE	3	3	0	0	3	40	60	100
B23PE710	Fundamentals of Nanoelectronics	PE	3	3	0	0	3	40	60	100




	Professional Elect	ive – V	I (Sen	nester	VIII)					
B23PE801	Fundamentals of Nanoelectronics	PE	3	3	0	0	3	40	60	100
B23PE802	Electromagnetic Interference and Compatibility	PE	3	3	0	0	3	40	60	100
B23PE803	Positioning and Navigation Systems	PE	3	3	0	0	3	40	60	100
B23PE804	Satellite Communication	PE	3	3	0	0	3	40	60	100
B23PE805	Remote Sensing	PE	3	3	0	0	3	40	60	100

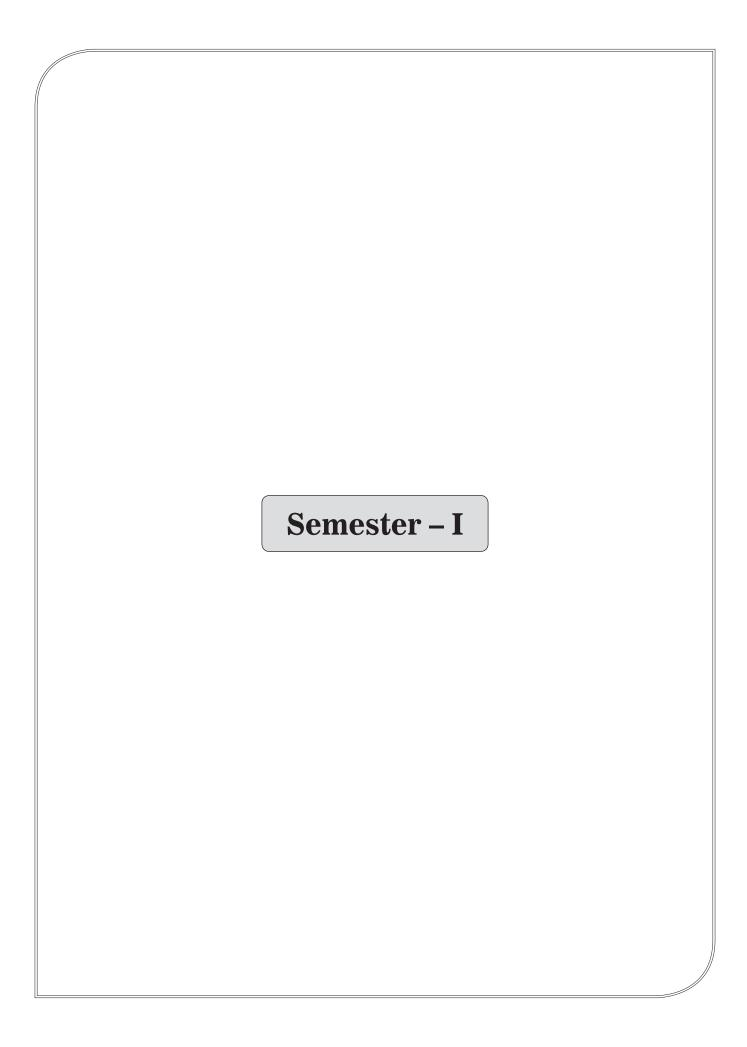
	Open El	ective	s (OE)				,		
Course	Course Name	СТ	I	nstruc	tional	Hours	5	As	sessm	ent
Code	Course Name	CI	СР	L	Т	Р	С	CIA	ESE	Total
	Open Electiv	e – I (S	emest	er V)						
B230E501	Introduction to Industrial Engineering	OE	3	3	0	0	3	40	60	100
B230E502	Renewable Energy System	OE	3	3	0	0	3	40	60	100
B23OE503	Digital Marketing	OE	3	3	0	0	3	40	60	100
B230E504	Robotic Process Automation	OE	3	3	0	0	3	40	60	100
B23OE505	Reverse Engineering	OE	3	3	0	0	3	40	60	100
	Open Elective	- II (S	emest	er VII)	~					
B230E701	Electric and Hybrid Vehicles	OE	3	3	0	0	3	40	60	100
B230E702	Industrial Management	OE	3	3	0	0	3	40	60	100
B230E703	Quality Engineering	OE	3	3	0	> 0	3	40	60	100
B230E704	Micro and Precision Engineering	OE	RE ₃	3	0	0	3	40	60	100
B230E705	Sensors and Actuators	OE	3	3	0	0	3	40	60	100
	Open Elective	– III (S	emest	er VIII						
B23OE801	Operations Management	OE	3	3	0	0	3	40	60	100
B230E802	Nanomaterials and applications	OE	3	3	0	0	3	40	60	100
B23OE803	Drone Technologies	OE	3	3	0	0	3	40	60	100
B230E804	Geographical Information System	OE	3	3	0	0	3	40	60	100
B230E805	Industrial safety	OE	3	3	0	0	3	40	60	100

	Project	Work	(PW)							
Course	Course Name	СТ	I	nstruc	tional	Hours	3	As	sessm	ent
Code	Course Name	CI	СР	L	Т	Р	С	CIA	ESE	Total
Theory / Theo	ory with Practical									
B23ECP603	Mini Project	PW	4	0	0	4	2	40	60	100
B23ECP701	Project Work Phase–I	PW	4	0	0	4	2	40	60	100
B23ECP801	Project Work Phase–II	PW	16	0	0	16	8	40	60	100
	Total credits to be earned									

	CAREER ENHANCI	EMEN	r col	JRSE	(CEC)				
Course	Course Name	СТ	ı	nstruc	tional	Hours	8	As	sessm	ent
Code	Course Name	CI	СР	L	Т	Р	С	CIA	ESE	Total
Theory / Theo	ory with Practical									·
B23CET201	Soft Skills	CEC	2	2	0	0	NC	100	-	100
B23CEP401	Professional Certificate Course - I	CEC	2	0	0	0	1	100	-	100
B23CEP501	Professional Certificate Course - II	CEC	2	0	0	2	1	100	-	100
B23CEP502	Summer Internship / NPTEL Online Certification course	CEC	0	Ĭ.	200	-	1	-	-	-
	Total credits to be earn	ed					3			

	MANDATORY COURSE (MC)									
Course Name		СТ	CT Instructional Hou			Hour	S	Assessment		ent
Code	Course Name		СР	L	Т	Р	С	CIA	ESE	Total
Theory / Theo	Theory / Theory with Practical									
B23MCT501	Environmental Sciences	МС	3	3	0	0	0	100	-	100
B23MCT601	Indian Constitution	МС	IC 3 3 0 0 0 100 -		100					
	Total credits to be earned 0									





B.E.	B23ENT101 – PROFESSIONAL ENGLISH	L	Т	Р	С
D.E.	623ENT TOT - PROFESSIONAL ENGLISH	2	0	0	2

	Course Objectives			
1.	To develop the listening and reading skills of first year engineering and technology students.			
2.	To help learners develop vocabulary through reading skills.			
3.	To enhance learners' grammatical knowledge.			
4.	To enhance the learners' ability of writing different complex texts.			
5.	To develop the competency of learners through LSRW skills.			

	UNIT – I	6
Listening	Listening to voicemail & messages; Listening and contextualizing.	
Speaking	Replying to polite requests and offers, understanding basic instruction	ons.
Reading	Short comprehension passages, practice in skimming & scanning.	
Writing	Writing Instructions.	
Language development	Parts of Speech, Wh - Questions, yes or no questions, Question tag	gs.
Vocabulary development	Prefixes - suffixes.	

UNIT – II		
Listening	Listening commentaries and announcements.	
Speaking	Role Play exercises based on workplace contexts.	
Reading	Comprehension questions including dialogues and conversations.	
Writing	Writing different types of Paragraph.	
Language development	Regular & Irregular Verbs, Tenses.	
Vocabulary development	Understanding contextual meaning, Synonyms.	

	UNIT – III				
Listening	Listening to a product launch-sensitizing leaners to the nuand persuasive communication.	es of			
Speaking Debate - discussion on current issues.					
Reading	Short texts and longer passages - note making.				
Writing	Understanding text structure, use of reference words and disc markers, jumbled sentences.	ourse			
Language development Idioms and Phrases, Degrees of comparison.					
Vocabulary development	One word substitutes.				

	UNIT – IV 6		
Listening	Listening to short academic videos.		
Speaking	Making short presentation through short films.		
Reading	Intensive and Extensive reading-reading different types of magazin	es.	
Writing	Letter writing- formal and informal.		
Language development	Direct / indirect questions.		
Vocabulary development	Phrasal verbs COIMBATORE		

	UNIT – V	6
Listening	Listening to talks/lectures by specialists on specific topics.	
Speaking Discussion on general and current topics.		
Reading	Longer texts - cloze reading.	
Writing	Writing short essays, developing outline, identifying main and subord ideas, Dialogue writing.	dinate
Language development	Spelling and Punctuations, Modal verbs.	
Vocabulary development	Collocations	
	Total Instructional hour	s:30

	Course Outcomes : Students will be able to		
CO1	Develop listening and reading skills for effective communication		
CO2	Develop vocabulary skills		
CO3	Build grammatical understanding		
CO4	Explain opinions efficiently in writing formal and informal contexts		
CO5	Develop knowledge through LSRW skills		

	Text Books
1.	Board of Editors Using English, "A Course book for Undergraduate Engineers and Technologists", Orient Black Swan Limited, Hyderabad : 2015.
2.	Richards, C. Jack," Interchange Students Book - 2", New Delhi, CUP, 2015.

	Reference Books		
1.	Bailey, Stephen, "A practical guide for students", New York Rutledge, 2011.		
2.	Raman, Meenakshi and Sharma, Sangeetha "Technical Communication Principles and Practice" Oxford University Press: New Delhi, 2014.		
3.	Dutt P. Kiranmai and Rajeevan Geeta, "Basic Communication Skills", Foundation Books, 2013.		

B.E.	B23MAT101 - MATRICES AND DIFFERENTIAL CALCULUS	L	Т	Р	С	
	(Common to all Branches)	3	1	0	4	

Course Objectives		
1.	To develop the use of matrices that is needed by engineers for practical applications.	
2.	To understand the concept of functions of several variables.	
3.	To recognize and classify ordinary differential equations.	
4.	To apply the concept of ordinary differential equations in engineering disciplines.	
5.	To learn the applications of Laplace transforms in engineering.	

UNIT - I MATRICES 12

Eigen values and Eigenvectors of a real matrix – Characteristic equation – Properties of Eigen values and Eigenvectors – Cayley Hamilton theorem – Quadratic form: Nature, Reduction to canonical form by orthogonal transformation

UNIT - II FUNCTIONS OF SEVERAL VARIABLES 12

Partial differentiation –Total derivative – Jacobians — Taylor's series expansion for functions of two variables – Maxima and minima of functions of two variables – Lagrange's method of undetermined multipliers

UNIT - III ORDINARY DIFFERENTIAL EQUATIONS 12

Higher order linear ordinary differential equations with constant coefficients - Method of variation of parameters - Simultaneous differential equations

UNIT - IV APPLICATIONS OF ORDINARY DIFFERENTIAL EQUATIONS 12

Solution of specified differential equations connected with electric circuits - Law of Natural growth and decay - Simple harmonic motion (Differential equations and associated conditions need to be given)

UNIT - V LAPLACE TRANSFORM 12

Existence conditions - Properties (excluding proofs) - Transform of standard functions - Transforms of derivatives and integrals - Inverse Laplace transform - Applications to solution of linear second order ordinary differential equations with constant coefficients

Total Instructional hours: 60

	Course Outcomes : Students will be able to
CO1	Make use of Eigen values and Eigen vectors to reduce the quadratic form into canonical form and to find the powers of a square matrix.
CO2	Construct maxima and minima problems.
CO3	Solve differential equations which existing in different engineering disciplines.
CO4	Develop the applications of differential equations in various engineering field.
CO5	Apply Laplace transform and inverse transform to solve differential equations with constant coefficients.

	Text Books
1.	Grewal B.S., "Higher Engineering Mathematics", Khanna Publishers, New Delhi, 43 rd Edition, 2015.
2.	Bali N., Goyal M. and Watkins C., "Advanced Engineering Mathematics", Firewall Media - An imprint of Lakshmi Publications Pvt., Ltd., New Delhi, 7 th Edition, 2015.
3.	Kreyszig Erwin, "Advanced Engineering Mathematics ", John Wiley and Sons, 10 th Edition, New Delhi, 2015.
4.	George B. Thomas, Joel Hass, Christopher Heil, Maurice D. Weir, "Thomas' Calculus", Pearson, 14 th Edition, 2018.

	Reference Books
1.	Jain R.K. and Iyengar S.R.K., "Advanced Engineering Mathematics", Narosa Publications, New Delhi, 5 th Edition, 2019.
2.	Srimantha Pal and Bhunia, S.C, "Engineering Mathematics" Oxford University Press, 2015.
3.	Ramana B V., "Higher Engineering Mathematics", Tata Mc Graw Hill Publishing Company, New Delhi, 2017.
4.	Veerarajan T., "Engineering Mathematics for Semester I and II", Tata Mc Graw Hill Publishing Company, New Delhi, 2019.
5.	Gean Duffy., "Advanced Engineering Mathematics with MATLAB", A CRC Press Company, Boca Raton London, New York Washington, D.C, 2 nd edition 2009. (Free e-book downloaded from www.EasyEngineering.net.pdf).



R - 2023-

B.E.	B23MET101 – ENGINEERING GRAPHICS	L	Т	Р	С
	(Common to All)	2	2	0	4

Course Objectives		
1.	Understand the conventions and method of Engineering drawing.	
2.	Construct and interpret the basic Engineering drawings.	
3.	Improve their visualization skills so that they can apply these skills in new product development.	
4.	Enhance their technical communication skill in the form of communicative drawings.	
5.	Comprehend the theory of projection.	

CONCEPTS AND CONVENTIONS (NOT FOR EXAMINATION)

2

Importance of graphics in Engineering applications – Use of drafting instruments – BIS conventions and specifications – Size, layout and folding of drawing sheets – Lettering and dimensioning

UNIT - I PLANE CURVES AND FREE HANDSKETCHING 14

Basic Geometrical constructions, Curves used in Engineering practices-Conics – Construction of ellipse, parabola and hyperbola by eccentricity method – Construction of cycloid – construction of involutes of square and circle – Drawing of tangents and normal to the above curves. Visualization concepts and Free Hand sketching: Visualization principles – Representation of Three-Dimensional objects – Layout of views- Free hand sketching of multiple views from pictorial views of objects

UNIT - II PROJECTION OF POINTS, LINES AND PLANE SURFACE 14

Orthographic projection- principles-Principal planes-First angle projection-Projection of points. Projection of straight lines (only First angle projections) inclined to both the principal planes- Determination of true lengths and true inclinations by rotating line method and trapezoidal method and traces Projection of planes (polygonal and circular surfaces) inclined to both the principal planes by rotating object method

UNIT - III	PROJECTION OF SOLIDS	14
------------	----------------------	----

Projection of simple solids like prisms, pyramids, cylinder, cone and truncated solids when the axis is inclined to both the principal planes by rotating object method and auxiliary plane method

Approved by BoS Chairman

J. Many

UNIT - IV PROJECTION OF SECTIONED SOLIDS AND DEVELOPMENT OF SURFACES 14

Sectioning of solids in simple vertical position when the cutting plane is inclined to the one of the principal planes and perpendicular to the other – obtaining true shape of section. Development of lateral surfaces of simple and sectioned solids – Prisms, pyramids cylinders and cones

UNIT - V ISOMETRIC AND PERSPECTIVE PROJECTIONS 14

Principles of isometric projection – isometric scale –Isometric projections of simple solids and truncated solids - Prisms, pyramids, cylinders, cones- combination of two solid objects in simple vertical positions and miscellaneous problems. Perspective projection of simple solids-prisms, pyramids and cylinders by visual ray method

COMPUTER AIDED DRAFTING

3

Introduction to drafting packages and demonstration of their use Basic Geometrical constructions using AUTOCAD

Total Instructional hours: 75

	Course Outcomes : Students will be able to
CO1	Construct the basic Engineering curves and freehand sketching of basic geometrical constructions and multiple views of objects.
CO2	Draw problems related to projections of points, straight lines, planes and solids.
CO3	Build the projection of simple solids.
CO4	Apply the knowledge acquired on practical applications of sectioning and development of solids.
CO5	Construct simple solids and its sections in isometric view and projections and to draw its perspective views.

	Text Books
1.	K.V.Natarajan, "A text book of Engineering Graphics", 28 th Edition, Dhana Lakshmi Publishers, Chennai, 2015.
2.	N.D. Bhatt and V.M. Panchal, "Engineering Drawing", Charotar Publishing House, 53 rd Edition, 2014.

Approved by BoS Chairman

J. Ming

	Reference Books
1.	K. Venugopal and V.Prabhu Raja, "Engineering Graphics", New Age International Publishers, 2017.
2.	K.R.Gopalakrishna., "Engineering Drawing" (Vol. I & II combined) Subhas Publications, Bangalore, 2018.
3.	N.S Parthasarathy and Vela Murali, "Engineering Drawing", Oxford University Press, 2015.



B.E.	B23HST101 - தமிழா் மரபு	L	Т	Р	С
		1	0	0	1

அலகு - I மெர்ழி மற்றும் இலக்கியம் 3

இந்திய மொழிக் குடும்பங்கள் - திராவிட மொழிகள் - தமிழ் ஒரு செம்மொழி - தமிழ் செவ்விலக்கியங்கள் - சங்க இலக்கியத்தின் சமயச் சார்பற்ற தன்மை - சங்க இலக்கியத்தில் பகிர்தல் அறம் - திருக்குறளில் மேலாண்மைக் கருத்துக்கள் - தமிழ்க் காப்பியங்கள், தமிழகத்தில் சமண பௌத்த சமயங்களின் தாக்கம் - பக்தி இலக்கியம், ஆழ்வார்கள் மற்றும் நாயன்மார்கள் - சிற்றிலக்கியங்கள் - தமிழில் நவீன இலக்கியத்தின் வளர்ச்சி - தமிழ் இலக்கிய வளர்ச்சியில் பாரதியார் மற்றும் பாரதிதாசன் ஆகியோரின் பங்களிப்பு.

அலகு - II மரபு - பாறை ஓவியங்கள் முதல் நவீன ஓவியங்கள் வரை - சிற்பக்கலை 3

நடுகல் முதல் நவீன சிற்பங்கள் வரை - ஐம்பொன் சிலைகள் - பழங்குடியினா் மற்றும் அவா்கள் தயாாிக்கும் கைவினைப் பொருட்கள், பொம்மைகள் - தோ் செய்யும் கலை - சுடுமண் சிற்பங்கள் - நாட்டுப்புறத் தெய்வங்கள் - குமாிமுனையில் திருவள்ளுவா் சிலை - இசைக் கருவிகள் - மிருதங்கள், பறை, வீணை, யாழ், நாதஸ்வரம் - தமிழா்களின் சமூக பொருளாதார வாழ்வில் கோவில்களின் பங்கு.

அலகு - III நாட்டுப்புறக் கலைகள் மற்றும் வீர விளையாட்டுகள் 3

தெருக்கூத்து, கரகாட்டம், வில்லுப்பாட்டு, கணியான் கூத்து, ஒயிலாட்டம், தோல்பாவைக் கூத்து, சிலம்பாட்டம், வளரி, புலியாட்டம், தமிழாகளின் விளையாட்டுகள்.

அலகு – IV தமிழர்களின் திணைக் கோட்பாடுகள் 3

தமிழகத்தின் தாவரங்களும், விலங்குகளும் - தொல்காப்பியம் மற்றும் சங்க இலக்கியத்தில் அகம் மற்றும் புறக் கோட்பாடுகள் - தமிழாகள் போற்றிய அறக்கோட்பாடு - சங்ககாலத்தில் தமிழகத்தில் எழுத்தறிவும், கல்வியும் - சங்ககால நகரங்களும் துறை முகங்களும் - சங்ககாலத்தில் ஏற்றுமதி மற்றும் இறக்குமதி - கடல் கடந்த நாடுகளில் சோழாகளின் வெற்றி

இந்திய தேசிய இயக்கம் மற்றும் இந்திய பண்பாட்டிற்குத் தமிழா்களின் பங்களிப்பு

இந்திய விடுதலைப் போரில் தமிழாகளின் பங்கு - இந்தியாவின் பிறப்பகுதிகளில் தமிழ்ப் பண்பாட்டில் தாக்கம் -சுயமரியாதை இயக்கம் - இந்திய மருத்துவத்தில், சித்த மருத்துவத்தின் பங்கு - கல்வெட்டுகள், கையெழுத்துப் படிகள் - தமிழ்ப் புத்தகங்களின் அச்சு வரலாறு.

மொத்தம் - 15 காலங்கள்

Text - Cum - Reference Books					
1.	தமிழக வரலாறு - மக்களும் பண்பாடும் - கே.கே. பிள்ளை (வெளியீடு - தமிழ்நாடு பாடநூல் மற்றும் கல்வியியல் பணிகள் கழகம்)				
2.	கணினித் தமிழ் - முனைவா் இல.சுந்தரம் (விகடன் பிரசுரம்)				
3.	கீழடி - வைகை நதிக்கரையில் சங்ககால நகர நாகரிகம் (தொல்லியல் துறை வெளியீடு)				
4.	பொருநை - ஆற்றங்கரை நாகரிகம் (தொல்லியல் துறை வெளியீடு)				
5.	Social Life of Tamils (Dr. K.K. Pillay) A joint publication of TNTB & ESC and RMRL - (in print)				
6.	Social Life of the Tamils - The Classical Period (Dr. S. Singaravelu) (Published by : International Institute of Tamil Studies.				
7.	Historical Heritage of the Tamils (Dr. S.V. Subatamanian, Dr. K.D. Thirunavukkarasu) (Published by : International Institute of Tamil Studies).				
8.	The Contributions of the Tamils to Indian Culture (Dr. M. Valarmathi) (Published by : International Institute of Tamil Studies).				
9.	Keeladi - 'Sangam City Civilization on the banks of river Vaigai' (Jointly Published by : Department of Archaeology & Tamil Nadu Text Book and Educational Services Corporation, Tamil Nadu)				
10.	Studies in the Histroyb of India with Special Reference to Tamil Nadu (Dr. K.K. Pillay) (Published by : The Author)				
11.	Porunai Civilization (Jointly Published by : Department of Archaeology & Tamil Nadu Text Book and Educational Services Corporation, Tamil Nadu)				
12.	Journey of Civilization Indus to Vaigai (R. Balakrishnan) (Published by : RMRL) - Reference Book.				

B.E.	B23HST101 - HERITAGE OF TAMILS	L	Т	Р	С
	(Common to all Branches)	1	0	0	1

UNIT - I LANGUAGE AND LITERATURE 3

Language Families in India - Dravidian Languages - Tamil as aClassical Language - Classical Literature in Tamil - Secular Nature of Sangam Literature - Distributive Justice in Sangam Literature - Management Principles in Thirukural - Tamil Epics and Impact of Buddhism & Jainism in Tamil Land - Bakthi Literature Azhwars and Nayanmars - Forms of minor Poetry - Development of Modern literature in Tamil - Contribution of Bharathiyar and Bharathidhasan

UNIT - II HERITAGE - ROCK ART PAINTINGS TO MODERN ART - SCULPTURE 3

Hero stone to modern sculpture - Bronze icons - Tribes and their handicrafts - Art of temple car making - Massive Terracotta sculptures, Village deities, Thiruvalluvar Statue at Kanyakumari, Making of musical instruments - Mridhangam, Parai, Veenai, Yazh and Nadhaswaram - Role of Temples in Social and Economic Life of Tamils

UNIT - III FOLK AND MARTIAL ARTS 3

Therukoothu, Karagattam, Villu Pattu, Kaniyan Koothu, Oyillattam, Leatherpuppetry, Silambattam, Valari, Tiger dance - Sports and Games of Tamils

UNIT - IV THINAI CONCEPT OF TAMILS 3

Flora and Fauna of Tamils & Aham and Puram Concept from Tholkappiyam and Sangam Literature - Aram Concept of Tamils - Education and Literacy during Sangam Age - Ancient Cities and Ports of Sangam Age - Export and Import during Sangam Age - Overseas Conquest of Cholas

UNIT - V CONTRIBUTION OF TAMILS TO INDIAN NATIONAL MOVEMENT AND INDIAN CULTURE

Contribution of Tamils to Indian Freedom Struggle - The Cultural Influence of Tamils over the other parts of India – Self-Respect Movement - Role of Siddha Medicine in Indigenous Systems of Medicine – Inscriptions & Manuscripts – Print History of Tamil Books

Total Instructional hours: 15

	Text - Cum - Reference Books
1.	தமிழக வரலாறு - மக்களும் பண்பாடும் - கே.கே. பிள்ளை (வெளியீடு - தமிழ்நாடு பாடநூல் மற்றும் கல்வியியல் பணிகள் கழகம்)
2.	கணினித் தமிழ் - முனைவா் இல.சுந்தரம் (விகடன் பிரசுரம்)
3.	கீழடி - வைகை நதிக்கரையில் சங்ககால நகர நாகரிகம் (தொல்லியல் துறை வெளியீடு)
4.	பொருநை - ஆற்றங்கரை நாகரிகம் (தொல்லியல் துறை வெளியீடு)
5.	Social Life of Tamils (Dr. K.K. Pillay) A joint publication of TNTB & ESC and RMRL - (in print)
6.	Social Life of the Tamils - The Classical Period (Dr. S. Singaravelu) (Published by : International Institute of Tamil Studies.
7.	Historical Heritage of the Tamils (Dr. S.V. Subatamanian, Dr. K.D. Thirunavukkarasu) (Published by : International Institute of Tamil Studies).
8.	The Contributions of the Tamils to Indian Culture (Dr. M. Valarmathi) (Published by : International Institute of Tamil Studies).
9.	Keeladi - 'Sangam City Civilization on the banks of river Vaigai' (Jointly Published by : Department of Archaeology & Tamil Nadu Text Book and Educational Services Corporation, Tamil Nadu)
10.	Studies in the Histroyb of India with Special Reference to Tamil Nadu (Dr. K.K. Pillay) (Published by : The Author)
11.	Porunai Civilization (Jointly Published by : Department of Archaeology & Tamil Nadu Text Book and Educational Services Corporation, Tamil Nadu)
12.	Journey of Civilization Indus to Vaigai (R. Balakrishnan) (Published by : RMRL) - Reference Book.

D.E.	B23PHI101 - ENGINEERING PHYSICS	L	Т	Р	С	
D.E.	(Common to all Branches)	3	0	2	4	

	Course Objectives
1.	To gain knowledge on the basics of properties of matter, its applications and inculcate practical skills in the determination of elastic property of the materials.
2.	To acquire knowledge & experimental skills on the concepts of Photonics and their applications in fiber optics.
3.	To have adequate knowledge on the concepts of electrical, magnetic properties of materials and enhance the practical skills in determination of electrical properties of the materials.
4.	To get knowledge on advanced physics concepts of quantum theory and its applications in SEM, TEM and induce practical skills in microscope.
5.	To enhance the fundamental knowledge of students in Crystal Physics and its Applications relevant to various streams of Engineering and Technology.

UNIT - I PROPERTIES OF MATTER 14

Elasticity - Modulus, types of modulii of elasticity, Stress - strain diagram and its uses - factors affecting elastic modulus and Twisting couple, torsion pendulum; theory and experiment

Bending of beams - Bending moment - uniform and non- uniform bending; theory and experiment - I - shaped girders and its applications

Determination of rigidity modulus - Torsion pendulum - Determination of Young's modulus by non-uniform bending method - Determination of Young's modulus by uniform bending method

UNIT - II PHOTONICS AND FIBER OPTICS 12

Lasers; properties of laser-spontaneous and stimulated emission-amplification of light by population inversion - Einstein's A and B coefficients - derivation – Types of laser; Nd. - YAG Laser, Semiconductor lasers; homojunction and heterojunction, Industrial and Medical Applications

Fiber Optics ; Principle, Numerical Aperture and Acceptance Angle - Types of optical fibres - Fiber optic communication System - Block diagram - Medical Applications - Endoscopy

Determination of wavelength of the Laser using grating- Determination of particle size using Laser - Determination of Numerical aperture and acceptance angle of an optical fiber

UNIT - III PHOTONICS AND FIBER OPTICS 12

Classical free electron theory – Relaxation time and collision time - Expression for electrical conductivity – Thermal conductivity – Wiedemann - Franz law – Lorentz number - Drawbacks of classical theory - Quantum theory - Fermi - Dirac statistics – variation of Fermi level with temperature

Introduction to magnetic materials – Comparision of Dia, Para and Ferro magnetic materials – Domain theory of ferromagnetism - Hysteresis - Soft and Hard magnetic materials - Ferrites and its applications.

Determination of specific resistance of the wire using Carey Foster's Bridge

UNIT - IV QUANTUM PHYSICS 12

Black body radiation; Planck's theory (derivation) - wave particle duality - debroglie's wavelength - concept of wave function and its physical significance

Wave equation; Schroedinger's time independent and time dependent equations, particle in a one-dimensional rigid box.

Applications - Scanning Electron Microscope (SEM) and Transmission Electron Microscope (TEM) **Determination of thickness of a thin wire by using travelling microscope**

UNIT - V CRYSTAL PHYSICS 10

Crystal Structures - Single crystalline, polycrystalline and amorphous materials - unit cell - space lattice - crystal systems - Bravais lattices - Miller indices- inter - planar distances – coordination number and packing factor for SC, BCC, FCC and HCP structures

Crystal imperfections - Point and Line defects - Burger vector

Total Instructional Hours (Theory): 45
Total Instructional Hours (Lab): 15

	Course Outcomes : Students will be able to
CO1	Categorize the basics of properties of matter and its applications, classify the elastic properties of materials by using uniform, non-uniform bending method and torsional pendulum apparatus.
CO2	Explain the basics of Laser, Fiber Optics and their applications, determination of Particle size, Wavelength of laser and acceptance angle, numerical aperture of optical fiber.
CO3	Justify the concepts of electrical, magnetic properties of materials, determination of Specific resistance of the material.

	Text Books
1.	Bhattacharya, D.K. & Poonam, T, "Engineering Physics", Oxford University Press, 2015.
2.	Gaur, R.K. & Gupta, S.L. "Engineering Physics", Dhanpat Rai Publishers, 2012.
3.	Pandey, B.K. & Chaturvedi, S. "Engineering Physics", Cengage Learning India, 2012.
4.	Rajendran V, "Engineering Physics", Tata McGraw Hill, Publishing Company, New Delhi, 2011.
5.	Wahab, M.A Solid State Physics: Structure and Properties of Materials, Narosa Publishing House, 2009.

	Reference Books
1.	Halliday, D., Resnick, R. & Walker, J. "Principles of Physics", Wiley, 2015.
2.	Serway, R.A. & Jewett, J.W. "Physics for Scientists and Engineers", Cengage Learning, 2010.
3.	Tipler, P.A. & Mosca, G. "Physics for Scientists and Engineers with Modern Physics", W.H. Freeman, 2007.
4.	Avadhanulu M.N, "Engineering Physics - Volume 1", S.Chand & Company Ltd., New Delhi, 2010.
5.	Garcia, N. & Damask, A Physics for Computer Science Students. Springer - Verlag, 2012.
6.	Senthil Kumar, G. Physics Laboratory I & II, VRB publishers Pvt. Ltd., Chennai (2016).

Equipment Needed for 30 Students

1.	Diode Laser (2 mS power) , He – Ne Laser source (2mW), Optical Fibre Kit	-	06
2.	Travelling Microscope ,Knife edge, Slotted weights	-	19
3.	Carey Foster Bridge	-	06
4.	Air Wedge Apparatus with Travelling Microscope	-	06
5.	Torsional Pendulum	-	06

D E	B23CSI101 - C PROGRAMMING	L	Т	Р	С
D.E.	623C3HUT - C PROGRAMIMING	3	0	2	4

	Course Objectives		
1.	To know the basics of problem-solving techniques.		
2.	To provide exposure to problem-solving through programming.		
3.	To develop C programming language with conditional statements and loops.		
4.	To develop modular applications in C using functions pointers and structures		
5.	To do input/output and file handling in C		

UNIT - I INTRODUCTION TO PROBLEM SOLVING & COMPUTER 8

Problem Solving : Problem Solving Techniques - Logical Thinking – Step for Solving the Problems – Compare Problem Solving and Logical Thinking – Algorithms, building blocks of algorithms (statements, state, control flow, functions), notation (pseudo code, flow chart, programming language), algorithmic problem solving, simple strategies for developing algorithms (iteration, recursion).

UNIT - II BASICS OF C PROGRAMMING 10

Introduction to programming paradigms - Structure of C program - Phases of developing a running computer program in C – Applications of C Language - C programming : Data Types – Storage Class - Constants – Enumeration Constants - Keywords – Operators : Operators – Types of Operators - Expressions - Precedence and Associativity – Input / Output statements – Decision making statements - Looping statements with example of Pattern – Preprocessor directives

UNIT - III ARRAYS AND POINTERS 9

Introduction to Arrays : Declaration, Initialization – One dimensional array – Two dimensional arrays with example of Matrices Operations – Pointers: Pointer Declaration – Initialization – Pointer operators – Pointer Arithmetic – Dynamic Memory Allocation – Selection sort, Insertion sort, Bubble sort - Searching

UNIT - IV FUNCTION AND STRINGS 9

Function : definition of function, Declaration of function – Function Call - Prototype Declaration - Pass by value, pass by reference – Recursion - Linear recursion, Binary Search using recursive functions - C standard functions and libraries - String operations: length, compare, concatenate, copy - String Arrays

UNIT - V STRUCTURES AND FILE HANDLING 10

Introduction: need for structure data type, structure definition, Structure declaration, Structure within a structure – Array Structure - Union – File Handling: File Operations – File Types: Sequential and Random access – Case Study: Al Processing System using C.


Total Instructional Hours: 45

	Course Outcomes : Students will be able to	
CO1	Demonstrate knowledge on C programming constructs	
CO2	Construct C programs using decision making and control statements.	
CO3	Experiment with programs in C using an array.	
CO4	Build programs in C using strings, pointers, functions.	
CO5	Model the applications in C using Structures, Union and File Operations.	
	Y. 7	

	Text Books					
1.	Reema Thareja, "Programming in C", Oxford University Press, Second Edition, 2016.					
2.	Kernighan, B.W and Ritchie, D.M, "The C Programming language", Second Edition, Pearson Education, 2015.					

	Reference Books
1.	Paul Deitel and Harvey Deitel, "C How to Program with an Introduction to C++", Eighth edition, Pearson Education, 2018.
2.	Yashwant Kanetkar, Let us C, 17 th Edition, BPB Publications, 2020.
3.	Byron S. Gottfried, "Schaum's Outline of Theory and Problems of Programming with C", McGraw-Hill Education, 1996.
4.	Pradip Dey, Manas Ghosh, "Computer Fundamentals and Programming in C", Second Edition, Oxford University Press, 2013.
5.	Anita Goel and Ajay Mittal, "Computer Fundamentals and Programming in C", 1st Edition, Pearson Education, 2013.

	Description of the Experiments		
Exper	Experiment with I/O statements, operators, expressions		
1.	Develop a C programs for Decision Making Construct. a) if-else b) switch-case c) goto, break - continue		
2.	Develop a C programs for Loop Control statements. a) for b) Nested for c) while and do-while		
3.	Develop a C programs for Array a) One Dimensional – Sorting and Searching b) Two Dimensional – Matrix Operations c) Traversal		
4.	Develop a C program to perform the pointers.		
5.	a) Linear Search b) Binary Search c) Pointer Operation		
6.	Build a C programs for the recursive function		
7.	Implement a C programs for string operations and String operations using build in methods		
8.	Develop a C program to experiment with Pass by value and Pass by Reference		
9.	Develop a c program for structure and union a) Payroll using structure and union. b) Student records using structure and union		
10.	Develop a C program to perform file operations		
	Total Instructional hours (Lab) : 30		



R - 2023-

B.E. B23MAT201 - INTEGRAL CALCULUS AND L T P C
COMPLEX ANALYSIS 3 1 0 4

	Course Objectives
1.	To recognize various techniques of integration.
2.	To apply integration techniques in evaluating area and volume of solids.
3.	To develop the use of Vector calculus in two and three dimensional spaces.
4.	To demonstrate understanding of the basic concepts of complex differentiation.
5.	To understand Cauchy theorem and Cauchy integral formulae and apply these to evaluate complex contour integrals.

UNIT - I INTEGRAL CALCULUS 12

Riemann sum – Definite and Indefinite integrals - Substitution rule (Exponential, logarithmic, Trigonometric functions) – Integration by parts – Integration of Rational functions by Partial fraction

UNIT - II MULTIPLE INTEGRALS 12

Double integrals: Double integrals in Cartesian coordinates - Double integrals in Polar coordinates - Area enclosed by plane curves - Triple integrals: Evaluation of triple integrals - Volume as triple integral (Simple problems)

UNIT - III VECTOR CALCULUS 12

Gradient and directional derivative - Divergence and curl - Solenoidal and Irrotational vector fields - Green's theorem in a plane, Gauss divergence theorem and Stoke's theorem (excluding proofs) - Verification of theorem and applications (for cubes and rectangular parallellopipeds)

UNIT - IV COMPLEX DIFFERENTIATION 12

Analytic functions - Cauchy - Riemann equations (excluding proof) - Properties of analytic function - Harmonic conjugate - Construction of analytic function by Milne Thomson method - Bilinear transformation

UNIT - V COMPLEX INTEGRATION 12

Cauchy's integral theorem – Cauchy's integral formula – residues - Cauchy's Residue theorem – Evaluation of real integrals – Stereographic projection – Use of circular contour and semicircular contour (excluding poles on real axis)

Total Instructional hours: 60

	Course Outcomes : Students will be able to
CO1	Develop Fundamental Theorem of Calculus, techniques of Integration such as substitution, partial fractions and integration by parts.
CO2	Make use of integration to compute area and volume.
CO3	Apply the line, surface and volume integrals for verification of Green's, Gauss and Stokes theorems.
CO4	Develop an understanding of the standard techniques of complex variable theory in particular analytic function
CO5	Identify contour integrations with the help of residue theorem.

	Text Books
1.	Grewal B.S.,"Higher Engineering Mathematics", Khanna Publishers, New Delhi, 43 rd Edition, 2014.
2.	Kreyszig Erwin, "Advanced Engineering Mathematics ", John Wiley and Sons, 10 th Edition, New Delhi, 2015.
3.	George B. Thomas , Joel Hass , Christopher Heil , Maurice D. Weir, "Thomas' Calculus", Pearson, 14 th Edition, 2018.

	Reference Books
1.	Bali N., Goyal M. and Watkins C., "Advanced Engineering Mathematics", Firewall Media - An imprint of Lakshmi Publications Pvt., Ltd., New Delhi, 7th Edition, 2015.
2.	Jain R.K. and Iyengar S.R.K., "Advanced Engineering Mathematics", Narosa Publications, New Delhi, 5 th Edition 2019.

3.	O'Neil, P.V.,"Advanced Engineering Mathematics", Cengage Learning India Pvt. Ltd, New Delhi, 7 th Edition 2017.
4.	Sastry, S.S, "Engineering Mathematics", Vol. I & II, PHI Learning Pvt. Ltd, 4 th Edition, New Delhi, 2014.
5.	Wylie, R.C. and Barrett, L.C., "Advanced Engineering Mathematics", (Tata McGraw Hill Education Pvt. Ltd), 6 th Edition, New Delhi, 2012.
6.	Gean Duffy., "Advanced Engineering Mathematics with MATLAB", A CRC Press Company, Boca Raton London, New York Washington, D.C, 2 nd edition 2009. (Free e-book downloaded from www.EasyEngineering.net.pdf)



அலகு - I நெசவு மற்றும் பானைத் தொழில்நுட்பம் 3

சங்க காலத்தில் நெசவுத் தொழில் - பானைத் தொழில்நுட்பம் - கருப்பு சிவப்பு பாண்டங்கள் - பாண்டங்களில் கீறல் குறியீடுகள்.

அலகு - II வடிவமைப்பு மற்றும் கட்டிடத் தொழில்நுட்பம் 3

சங்க காலத்தில் வடிவமைப்பு மற்றும் கட்டுமானங்கள் & சங்க காலத்தில் வீட்டுப் பொருட்களில் வடிவமைப்பு - சங்க காலத்தில் கட்டுமான பொருட்களும் நடுகல்லும் - சிலப்பதிகாரத்தில் மேடை அமைப்பு பற்றிய விவரங்கள் - மாமல்லபுரச் சிற்பங்களும், கோவில்களும் - சோழா காலத்துப் பெருங்கோவில்கள் மற்றும் பிற வழிபாட்டுத் தலங்கள் - நாயக்கா காலக் கோவில்கள் - மாதிரி கட்டமைப்புகள் பற்றி அறிதல், மதுரை மீனாட்சி அம்மன் ஆலயம் மற்றும் திருமலை நாயக்கா மஹால் - செட்டிநாட்டு வீடுகள் - பிரிட்டிஷ் காலத்தில் சென்னையில் இந்தோ - சாரோசெனிக் கட்டிடக்கலை

அலகு - III உற்பத்தித் தொழில் நுட்பம் 3

கப்பல் கட்டும் கலை - உலோகவியல் - இரும்புத் தொழிற்சாலை - இரும்பை உருவாக்குதல், எ.்.கு - வரலாற்றுச் சான்றுகளாக செம்பு மற்றும் தங்க நாணயங்கள் - நாணயங்கள் அச்சடித்தல் - மணி உருவாக்கும் தொழிற்சாலைகள் - கல்மணிகள், கண்ணாடி மணிகள் - சுடுமண் மணிகள் - சங்கு மணிகள் - எலும்புத் துண்டுகள் - தொல்லியல் சான்றுகள் - சிலப்பதிகாரத்தில் மணிகளின் வகைகள்

அலகு – IV வேளாண்மை மற்றும் நீர்ப்பாசனத் தொழில் நுட்பம் 3

அணை, ஏரி, குளங்கள், மதகு - சோழா்காலக் குமிழித் தூம்பின் முக்கியத்துவம் - கால்நடை பராமரிப்பு - கால்நடைகளுக்காக வடிவமைக்கப்பட்ட கிணறுகள் - வேளாண்மை மற்றும் வேளாண்மைச் சாா்ந்த செயல்பாடுகள் - கடல்சாா் அறிவு - மீன் வளம் - முத்து மற்றும் முத்துக் குளித்தல் - பெருங்கடல் குறித்த பண்டைய அறிவு - அறிவுசாா் சமூகம்

அலகு - V அறிவியல் தமிழ் மற்றும் கணித்தமிழ்

அறிவியல் தமிழின் வளா்ச்சி - கணித்தமிழ் வளா்ச்சி - தமிழ் நூல்களை மின் பதிப்பு செய்தல் - தமிழ் மென்பொருட்கள் உருவாக்கம் - தமிழ் இணையக் கல்விக் கழகம் - தமிழ் மின் நூலகம் - இணையத்தில் தமிழ் அகராதிகள் - சொற்குவைத் திட்டம்

மொத்தம் - 15 காலங்கள்

	Text - Cum - Reference Books
1.	தமிழக வரலாறு - மக்களும் பண்பாடும் - கே.கே. பிள்ளை (வெளியீடு - தமிழ்நாடு பாடநூல் மற்றும் கல்வியியல் பணிகள் கழகம்)
2.	கணினித் தமிழ் - முனைவா் இல.சுந்தரம் (விகடன் பிரசுரம்)
3.	கீழடி - வைகை நதிக்கரையில் சங்ககால நகர நாகரிகம் (தொல்லியல் துறை வெளியீடு)
4.	பொருநை - ஆற்றங்கரை நாகரிகம் (தொல்லியல் துறை வெளியீடு)
5.	Social Life of Tamils (Dr. K.K. Pillay) A joint publication of TNTB & ESC and RMRL
6.	Social Life of the Tamils - The Classical Period (Dr. S. Singaravelu) (Published by : International Institute of Tamil Studies.
7.	Historical Heritage of the Tamils (Dr. S.V. Subatamanian, Dr. K.D. Thirunavukkarasu) (Published by : International Institute of Tamil Studies).
8.	The Contributions of the Tamils to Indian Culture (Dr. M. Valarmathi) (Published by : International Institute of Tamil Studies).
9.	Keeladi - 'Sangam City Civilization on the banks of river Vaigai' (Jointly Published by : Department of Archaeology & Tamil Nadu Text Book and Educational Services Corporation, Tamil Nadu)
10.	Studies in the Histroy of India with Special Reference to Tamil Nadu (Dr. K.K. Pillay) (Published by : The Author)
11.	Porunai Civilization (Jointly Published by : Department of Archaeology & Tamil Nadu Text Book and Educational Services Corporation, Tamil Nadu)
12.	Journey of Civilization Indus to Vaigai (R. Balakrishnan) (Published by : RMRL) - Reference Book.

D E	B23HST201- TAMILS AND TECHNOLOGY	L	Т	Р	С	
D.E.	B23H312U1- IAWILS AND TECHNOLOGY	1	0	0	1	

UNIT - I WEAVING AND CERAMIC TECHNOLOGY 3

Weaving Industry during Sangam Age – Ceramic technology – Black and Red Ware Potteries (BRW) – Graffiti on Potteries

UNIT - II DESIGN AND CONSTRUCTION TECHNOLOGY 3

Designing and Structural construction House & Designs in household materials during Sangam Age - Building materials and Hero stones of Sangam age – Details of Stage Constructions in Silappathikaram - Sculptures and Temples of Mamallapuram - Great Temples of Cholas and other worship places - Temples of Nayaka Period - Type study (Madurai Meenakshi Temple)- Thirumalai Nayakar Mahal - Chetti Nadu Houses, Indo - Saracenic architecture at Madras during British Period

UNIT - III MANUFACTURING TECHNOLOGY 3

Art of Ship Building - Metallurgical studies - Iron industry - Iron smelting, steel - Copper and goldCoins as source of history - Minting of Coins - Beads making-industries Stone beads - Glass beads - Terracotta beads - Shell beads/ bone beats - Archeological evidences - Gem stone types described in Silappathikaram

UNIT - IV AGRICULTURE AND IRRIGATION TECHNOLOGY 3

Dam, Tank, ponds, Sluice, Significance of Kumizhi Thoompu of Chola Period, Animal Husbandry - Wells designed for cattle use - Agriculture and Agro Processing - Knowledge of Sea - Fisheries - Pearl - Conche diving - Ancient Knowledge of Ocean - Knowledge Specific Society

UNIT - V SCIENTIFIC TAMIL & TAMIL COMPUTING 3

Development of Scientific Tamil - Tamil computing - Digitalization of Tamil Books - Development of Tamil Software - Tamil Virtual Academy - Tamil Digital Library - Online Tamil Dictionaries - Sorkuvai Project

Total Instructional hours: 15

	Course Outcomes : Students will be able to
CO1	Summaries the weaving and ceramic technologies during the sangam age.
CO2	Illustrate the design and construction technology in building material, temples and chettinadu houses during sangam age and British period.
CO3	Explain the technology in ship building, steel industry, minting of coins and making beads during sangam age and show the archaeological evidence.
CO4	Extend irrigation technology in construction of dam and ponds, animal husbandry, agriculture activity, maritime knowledge, fishery and pearl hunting of sangam age.
CO5	Summarize the development of scientific Tamil, digitalization of Tamil literature and online Tamil dictionaries.

	Text - Cum - Reference Books				
1.	தமிழக வரலாறு - மக்களும் பண்பாடும் - கே.கே. பிள்ளை (வெளியீடு - தமிழ்நாடு பாடநூல் மற்றும் கல்வியியல் பணிகள் கழகம்)				
2.	கணினித் தமிழ் - முனைவா் இல.சுந்தரம் (விகடன் பிரசுரம்)				
3.	கீழடி - வைகை நதிக்கரையில் சங்ககால நகர நாகரிகம் (தொல்லியல் துறை வெளியீடு)				
4.	பொருநை - ஆற்றங்கரை நாகரிகம் (தொல்லியல் துறை வெளியீடு)				
5.	Social Life of Tamils (Dr. K.K. Pillay) A joint publication of TNTB & ESC and RMRL - (in print)				
6.	Social Life of the Tamils - The Classical Period (Dr. S. Singaravelu) (Published by : International Institute of Tamil Studies.				
7.	Historical Heritage of the Tamils (Dr. S.V. Subatamanian, Dr. K.D. Thirunavukkarasu) (Published by : International Institute of Tamil Studies).				
8.	The Contributions of the Tamils to Indian Culture (Dr. M. Valarmathi) (Published by : International Institute of Tamil Studies).				
9.	Keeladi - 'Sangam City Civilization on the banks of river Vaigai' (Jointly Published by : Department of Archaeology & Tamil Nadu Text Book and Educational Services Corporation, Tamil Nadu)				
10.	Studies in the Histroyb of India with Special Reference to Tamil Nadu (Dr. K.K. Pillay) (Published by : The Author)				
11.	Porunai Civilization (Jointly Published by : Department of Archaeology & Tamil Nadu Text Book and Educational Services Corporation, Tamil Nadu)				
12.	Journey of Civilization Indus to Vaigai (R. Balakrishnan) (Published by : RMRL) - Reference Book.				

B.E.	B23ECI201 - CIRCUIT ANALYSIS	L	Т	Р	С
D.E.	B23ECI201 - CIRCUIT ANALTSIS	3	0	2	4

	Course Objectives
1.	To introduce the basic concepts of DC circuits behavior and the application of network theorems
2.	To study the resonance concepts, Q factor and tuned circuits, transient and steady response of the circuits subjected to step and sinusoidal excitations
3.	To study the parameters of two port networks
4.	To gain hands on experience in Thevenin's, Norton's theorem, KVL, KCL and Super position theorem
5.	To understand the working of RL, RC and RLC circuits

UNIT - I DC CIRCUITS ANALYSIS 9

Basic Components of electric Circuits, Charge, current, Voltage and Power, Voltage and Current Sources, Ohms Law, Kirchoff's Current Law, Kirchoff's voltage law, The single Node – Pair Circuit, series and Parallel Connected Independent Sources, Resistors in Series and Parallel, voltage and current division, Nodal analysis, Mesh analysis.

UNIT - II NETWORK THEOREMS AND DUALITY 9

Network theorems - Superposition theorem, Thevenin's theorem, Norton's theorem, Reciprocity theorem, Millman's theorem, and Maximum power transfer theorem, application of Network theorems - Duals, Dual circuits, Star delta conversion.

UNIT - III RESONANCE AND COUPLED CIRCUITS 9

Resonance - Series resonance - Parallel resonance - Bandwidth - Q factor - Selectivity. Self-inductance - Mutual inductance - Dot rule - Coefficient of coupling - Analysis of multiwinding coupled circuits - Series, Parallel connection of coupled inductors - Single tuned and double tuned coupled circuits.

UNIT - IV TRANSIENT ANALYSIS 9

Natural response - Forced response - Transient response of RC, RL and RLC circuits to excitation by Step Signal, Impulse Signal and exponential sources, Complete response of RC, RL and RLC Circuits to sinusoidal excitation.

UNIT - V TWO PORT NETWORKS 9

Existence conditions-Properties (excluding proofs)-Transform of standard functions- Transforms of derivatives and integrals-Periodic function—Inverse Laplace transform-Applications to solution of Linear second order ordinary differential equations with constant coefficients.

Total Instructional hours: 45

	Course Outcomes : Students will be able to
CO1	Develop the capacity to analyze electrical circuits and apply the circuit theorems in real time applications
CO2	Explain the concepts of resonance and analyse the transient response of different circuits
CO3	Evaluate the different parameters of two port networks
CO4	Demonstrate the KVL, KCL, Thevenin and Norton, Maximum, power transfer and Reciprocity theorem
CO5	Construct RL and RC circuits.

	Text Books
1.	William H. Hayt, Jr. Jack E. Kemmerly and Steven M.Durbin, "Engineering Circuit Analysis", McGraw Hill Science Engineering, Ninth Edition, 2020.
2.	Joseph Edminister and MahmoodNahvi, "Electric Circuits", Schaum's Outline Series, Tata McGraw Hill Publishing Company, New Delhi, Seventh Edition 2017.

	Reference Books
1.	Charles K. Alexander, Mathew N.O.Sadiku, "Fundamentals of Electric Circuitsl", Seventh Edition, McGraw Hill, 9 th Reprint 2022.
2.	James W. Nilson, Susan A.Reidel, "Electric Circuits", Pearson publication,11th Edition, 2020
3.	https://archieve.nptel.ac.in/courses/108/106/108106172
4.	Lab Manual

	List of Experiments
1.	Verifications of Thevenin & Norton theorem
2.	Verifications of KVL & KCL
3.	Verifications of Super Position Theorem
4.	Verifications of maximum power transfer & reciprocity theorems
5.	Determination of Resonance Frequency of Series & Parallel RLC Circuits
6.	Transient analysis of RL and RC circuits
	Practical hours : 30
	Total hours: 75

List of Equipment's for a batch of 30 students

S. No.	Description of Equipment	Quantity required			
1.	CRO (30MHz)	5			
2.	Function Generators (3 MHz)	5			
3.	Dual Regulated power Supplies (0-30V)	10			
4.	Ammeters	10			
5.	Voltmeters	10			
6.	Resistors, Capacitors, Inductors	100			
7.	Bread Boards	12			

9

PE	B23VTI201 – QUANTUM ELECTRONICS	L	Т	Р	С	
D.E.	B23V11201 - QUANTUW ELECTRONICS	3	0	2	4	

	Course Objectives
1.	To understand the construction, theory and operation of the basic electronic devices such as PN junction diode.
2.	To impart the construction, theory and operation of the basic electronic devices such as Bipolar Junction Transistors.
3.	To acquaint the construction, theory and operation of the electronic devices such lasers and photo detectors.
4.	To analyze the construction, theory and operation of the tera-hertz device technology.

UNIT - I FUNDAMENTALS OF QUANTUM MECHANICS AND SEMICONDUCTORS

Introduction to Quantum Mechanics, Photoelectric effect, Compton effect, Ritz combination principle, Rutherford model, Bohr model, p-n junction at equilibrium, non-equilibrium properties of p-n junctions. Metal-semiconductor junctions, Overview of amplification and switching

UNIT - II TRANSISTORS 9

Bipolar junction transistors: NPN, PNP – Operations, Early effect – Current equations – Input and Output characteristics of CE, CB & CC, Field effect transistors: JFET, MOSFET and its characteristics

UNIT - III LASERS 9

Introduction to Lasers, Types of lasers, General laser theory, Ruby laser, Semiconductor lasers, Basic operation principles, the components of a quantum cascade laser, Making a quantum cascade laser, Device performance, Wall plug efficiency optimisation, Power scaling, Photonic crystal distributed feedback quantum cascade lasers, Quantum cascade lasers at different wavelengths

UNIT - IV PHOTO DETECTORS 9

Overview, Electromagnetic radiation, Photo detector parameters, Thermal detectors, Types of photon detectors, Focal Plane Arrays, Avalanche photo detectors : Structures - Linear mode - Geiger mode operation

UNIT - V QUANTUM DOT INFRARED PHOTO DETECTORS 9

Material system and variants of Type II superlattices, Physics of Type II InAs/GaSb Superlattices, Advantages of Type II superlattice, Material growth and characterization, Device fabrication, Advantages of QDIPs, Quantum dot fabrication for QDIPs, Review of actual QDIP performance

Total Instructional hours: 45

	Course Outcomes : Students will be able to		
CO1	Recall the fundamental concepts of quantum mechanics and semiconductors		
CO2	Illustrate the transistor types and its characteristics		
CO3	Relate the principles of operation, development and usage of lasers		
CO4	Classify the photo diodes and the electro thermal properties		
CO5	Compare the different material for photo detector manufacturing and characterization		

	Text Books
1.	D. J. Griffiths, "Introduction to Quantum Mechanics", 2nd Edition, Benjamin Cummings (2004)
2.	R. Shankar, "Principles of Quantum Mechanics", Springer (1994)
3.	Manijeh Razeghi, "Technology of Quantum device", Springer, 2010.

Reference Books		
1.	Benjamin Fain, "Quantum electronics", Pergamon Press, 1969.	
2.	Lab manual	

	List of Experiments		
1.	Design and obtain the Characteristics of PN Junction Diode		
2.	Design and obtain the Zener diode Characteristics & Regulator using Zener diode		
3.	Design and obtain the Common Emitter input-output Characteristics		

- KIT - Kalaignarkarunanidhi Institute of Technology

	-	
R	- 20	123

4.	Design and obtain the Common Base input-output Characteristics
5.	Design and obtain the FET Characteristics
6.	Design and obtain the Clipper and Clamper
7.	Design and obtain the Full Wave Rectifier
	Total Instructional Hours (Theory) : 45 Total Instructional Hours (Lab) : 30

List of Equipment's for a batch of 30 students

S. No.	Description of the Equipment	Quantity required
1.	BC107, BC148, 2N2646, BFW10	25
2.	IN4007, Zener diodes	25
3.	CRO (30MHz)	10
4.	Function Generators(3MHz)	10
5.	Dual Regulated power Supplies(0-30V)	10
6.	Resistors, Capacitors, Inductors COIMBATORE	100
7.	Bread Boards	12

KIT - Kalaignarkarunanidhi Institute of Technology

R - 1	2023
-------	------

B.E.	B23CET201 – SOFT SKILLS	L	Т	Р	С
	(Common to all Branches)	2	0	0	0

	Course Objectives		
1.	To identify personality using evaluation method.		
2.	To encourage creative thinking by practice.		
3.	To enrich interpersonal skills through integrated activities.		
4.	To develop social and professional etiquette.		
5.	To identify and apply employability skills for professional success.		

UNIT - I SELF EVALUATION 6

Introduction to soft skills, Familiarize oneself, Self-understanding, SWOT analysis, Goal Setting

UNIT - II INNOVATIVE THINKING 6

Divergent thinking, Encourage curiosity, Writing a story, Poster making

UNIT - III INTERPERSONAL SKILLS 6

Interpersonal skills - Need & Components - Understanding Intercultural Competence - Team Work - Problem Solving Skills - Conflict Management & Resolutions in Workplace, Leadership skills, Managerial skills

UNIT - IV BUSINESS ETIQUETTE 6

Define Etiquette - Types and Importance of Workplace Etiquette - Basic Corporate Etiquette - Telephone Etiquette - Meeting & E-mail Etiquette - Customer Service Etiquette

UNIT - V CORPORATE SKILLS 6

Work Ethics - Adaptability - Analytical Reasoning - Lateral Thinking - Stress & Time Management

Total Instructional hours: 30

Approved by BoS Chairman

T-4-11.

CORPORATE SKILLS

То

	Course Outcomes : Students will be able to		
CO1	Identify different personalities.		
CO2	Show creative skill in different aspects.		
CO3	Utilize leadership skills with ability to work in a team.		
CO4	Analyze work place etiquette.		
CO5	Develop adequate soft skills required for the workplace.		

	Text Books
1.	Butterfield, Jeff "Soft Skills for Everyone" Cengage Learning, New Delhi, 2015.
2.	S.Hariharanetal "Soft Skills" MJP Publishers : Chennai, 2010.
3.	Peter, Francis "Soft Skills and Professional Communication" New Delhi : Tata McGraw Hill, 2012. Print.
4.	Meenakshi Raman, Shalini Upadhyay, 'Soft Skills', Cengage Learning India Pvt. Ltd, Delhi, 2018.
5.	M.S. Rao, 'Soft Skills Enhancing Employability', I. K. International Publishing House Pvt. Ltd, New Delhi, 2010
6.	Sabina Pillai, Agna Fernandez, 'Soft Skills and Employability Skills', Cambridge University Press, 2018.
7.	John Peter.A, 'Self – Development and Professional Excellence', Cengage Learning India Pvt. Ltd, Delhi, 2019.

D E	B23ENI101 – PROFESSIONAL COMMUNICATION	L	T	Р	С	
D.E.	623ENTIOT - PROFESSIONAL COMMUNICATION	3	0	2	4	

	Course Objectives		
1.	To enhance listening and reading ability of learners to comprehend various forms of speech or conversations.		
2.	To develop learners' verbal ability through complex texts and speak effectively in real life and workplace context.		
3.	To make use of grammatical knowledge to enhance fluency.		
4.	To foster learners' ability to write convincing job applications and effective reports.		
5.	To develop learners language proficiency through LSRW skills.		

UNIT – I		
Listening	Listening for general information - specific details - conversation - A video (formal & informal); Telephone conversation	udio /
Speaking	Self-Introduction; Introducing a friend; - politeness strategies - making polite requests & polite offers	ing
Reading Introduction to technical texts, scientific texts		
Writing	Extended definitions, Writing checklists, Recommendation	
Language development	Gerunds, Infinitives	
Vocabulary development Technical vocabulary, abbreviations, British & American spelling		

UNIT – II		9
Listening	Listening to podcasts, anecdotes / stories / event narration; documen and interviews with celebrities	taries
Speaking	Narrating personal experiences / Talking about events and situation	ıs
Reading longer technical texts, Summarizing		

KIT - Kalaignarkarunanidhi Institute of Technology

R	-	20	23
R	-	20	23

Writing	Interpreting graphical representations, Writing dialogues about formal and informal contexts
Language development	Use of conjunctions and prepositions
Vocabulary development	Numerical adjectives, Transitional device

UNIT – III			
Listening	Listening Listen to a classroom lecture; listening to advertisements about produ		
Speaking	Picture description - describing locations in workplace, Presproduct, describing shape, size and weight - talking about quant talking about precautions, discussing advantages and disadvantages making comparisons	tities -	
Reading Cause & effect texts, practice in speed reading			
Writing	Process writing, Use of sequence words, Analytical and issue essays	based	
Language development Subject verb agreement, Pronoun concord / pronoun antecedent			
Vocabulary development Sequence words, Misspelled words, Content v/s Function words			

UNIT – IV		
Listening	Listening to TED Talks, Educational videos and completing exe based on them	rcises
Speaking	Short speech (Just A Minute) - Extempore and persuasive specification discussing and making plans-talking about tasks-talking about programmer.	
Reading	Reading for details in personal and professional emails	
Writing	Drafting personal and professional emails, job application - cover résumé preparation, Internship letter	letter,
Language development	Clauses, if conditionals	
Vocabulary development	Finding suitable synonyms, Paraphrasing	

Total Theory Instructional hours: 45

Total Lab Instructional hours: 30

UNIT – V		9
Listening to debates / discussions and panel discussions, listening interviews		ing to
Speaking Making predictions - talking about a given topic, giving opinions & f describing a process, discussing safety issues (making recommendate)		-
Reading and understanding technical articles		
Writing	Writing reports, Minutes of meeting, Writing feasibility, survey and industrial reports	
Language development Reported speech, Active and Passive voice, Impersonal passive, Idi		lioms
Vocabulary development Verbal analogies, Purpose statements		

Course Outcomes: Students will be able to

CO1 Develop listening skills to respond appropriately in general and academic purposes.

CO2 Develop strategies and skills to enhance their ability to read and comprehend.

CO3 Apply vocabulary skills to improve their language skills.

CO4 Build the writing skills with specific reference to technical writing.

CO5 Demonstrate language proficiency through LSRW skills.

Text Books		
1.	Board of Editors. Fluency in English A Course book for Engineering and Technology. Orient Blackswan, Hyderabad : 2016	
2.	Sudharshana.N.P and Saveetha. C. English for Technical Communication. Cambridge University Press: New Delhi, 2016.	

	Reference Books		
1.	Raman, Meenakshi and Sharma, Sangeetha "Technical Communication Principles and Practice" Oxford University Press: New Delhi, 2014.		
2.	Kumar, Suresh. E. "Engineering English" Orient Blackswan: Hyderabad, 2015.		
3.	Booth-L. Diana, Project Work, Oxford University Press, Oxford: 2014.		
4.	Davis, Jason and Rhonda Llss. Effective Academic Writing (Level 3) Oxford University Press: Oxford, 2006.		
5.	Communicative English for Engineers and Professionals - Nitin Bhatnagar & Mamta Bhatnagar.		
6.	Skills for Success. Listening and Speaking. Level 4 - Margret Brooks.		
7.	Grammar F. Margot and Colin S. Ward Reading and Writing (Level 3) Oxford University Press : Oxford, 2011.		

Exercises for Batch of 30 Students

- 1. Listening Comprehension
- 2. Self ttintroduction
- 3. Short presentation
- 4. Group Discussion

COIMBATORE

B.E. B23CHI101 - ENGINEERING CHEMISTRY L T P C (Common to all Branches) 3 0 2 4

Course Objectives		
1.	To make the students conversant with boiler feed water requirements, related problems, water treatment and inculcate practical skills in the water quality analysis.	
2.	To make the students conversant with basics of polymer chemistry.	
3.	To make the students conversant with basic of electrochemical reactions, corrosion and induce experimental skills in the electro-analytical techniques.	
4.	To make the student acquire sound knowledge of energy devices.	
5.	To develop an understanding of the basic concepts of nano materials.	

UNIT - I	WATER TECHNOLOGY	17

Hardness of water: Types, expression of hardness and their units, hardness problems, boiler troubles - scale and sludge, caustic embrittlement, boiler corrosion, priming and foaming

Treatment of Boiler feed water : Internal treatment (phosphate, colloidal, sodium aluminate and calgon conditioning)

External treatment: Ion exchange process, Zeolite process

Desalination of brackish water: Reverse osmosis - municipal water treatment, break point chlorination Determination of alkalinity in water sample, Determination of total, temporary & permanent hardness of water by EDTA method. Estimation of iron content of the water sample using spectrophotometer

UNIT - II	POLYMERS AND COMPOSITES	9
-----------	-------------------------	---

Polymers: Definition, polymerization, types - addition and condensation polymerization, free radical

Plastics: Classification, preparation, properties and uses of PVC, teflon, nylon-6, 6 and epoxy resin

mechanism - tacticity - biodegradable polymer (PHBV) and conducting polymer (poly-aniline)

Rubber : Vulcanization of rubber, synthetic rubbers -n-butyl rubber and SBR

Moulding: Ingredients - compression and Injection

UNIT - III ELECTROCHEMISTRY AND CORROSION 16

Electrochemistry: Redox reaction, electrode potential - oxidation potential, reduction potential, Nernst equation (derivation) - measurement and applications - electrochemical series and its significance **Corrosion**: causes - types - chemical and electrochemical corrosion (galvanic and differential aeration), corrosion control - electrochemical protection (sacrificial anodic method and impressed current cathodic method)

Estimation of iron content of the given solution using potentiometer, Conductometric titration of strong acid vs strong base, Estimation of copper in brass

UNIT - IV ENERGY DEVICES 9

Batteries : Types of batteries – primary (alkaline battery) and secondary battery (lead acid battery, lithium-ion-battery), Fuel Cells (H_2 - O_2 fuel cell)

Super Capacitors: Principle, construction, working and applications

Photo voltaic cell: Solar cells - principle, construction, working and applications

UNIT - V NANOCHEMISTRY 9

Basics: Distinction between molecules, nanoparticles and bulk materials- surface area to volume ratio **Synthesis**: Top-down process (ball milling) - Bottom-up process (chemical vapour deposition and sol-gel method)

Properties of nano materials - Optical, electrical, thermal and mechanical

Applications of nano materials - Medicine, Industries, electronics and biomaterials

Total Instructional Hours (Theory): 45
Total Instructional Hours (Lab): 15

Course Outcomes : Students will be able to				
CO1	Determine the characterization of water and quantitative analysis of alkalinity, hardness and Iron.			
CO2	Develop the basics of polymer chemistry.			
CO3	Interpret the principles of electrochemical reactions, corrosion and estimation of copper in Alloy.			
CO4	Apply the concepts of energy devices and its engineering applications.			
CO5	Organize the basics of Nano chemistry and its applications.			

Text Books			
1.	Dara, S S and Umare, S S, "A Textbook of Engineering Chemistry", Chand S & Company Ltd., New Delhi, 2015.		
2.	Jain, P C and Monika Jain, "Engineering Chemistry" Dhanpat Rai Publishing Company Pvt. Ltd., New Delhi, 2015		
3.	Vogel's Textbook of Quantitative Chemical Analysis, 8 th edition, 2014.		

Reference Books				
1.	Friedrich Emich, "Engineering Chemistry", Scientific International Pvt. Ltd., New Delhi, 2014.			
2.	Prasanta Rath, "Engineering Chemistry", Cengage Learning India Pvt. Ltd., Delhi, 2015.			
3.	Shikha Agarwal, "Engineering Chemistry - Fundamentals and Applications", Cambridge University Press, Delhi, 2015.			
4.	Charles P. Poole and Frank J. Owens, "Introduction to nanotechnology", John Wiley Sons, New Jersey, 2003.			

Equipment Needed for 30 Students

1. Conductivity Meter - 10

2. Potentiometer - 10

3. Spectrophotometer - 02

4. Electronic Balance - 01

COIMBATORE

	B23MEP101 – BASIC WORKSHOP	L T		Р	С
B.E. / B.Tech	PRACTICES LABORATORY (GROUP - A & B)				2
	(Common to all Branches)	0 0	4		

	Course Objectives				
1.	Drawing pipe line plan; laying and connecting various pipe fittings used in common household plumbing work, sawing, planning, making joints in wood materials used in common household wood work.				
2.	Welding various joints in steel plates using arc welding work; machining various simple processes like turning, drilling, tapping in parts; assembling simple mechanical assembly of common household equipments, making a tray out of metal sheet using sheet metal work.				
3.	To provide exposure to the students with hands on experience on various basic Engineering practices in Electrical Engineering.				
4.	To provide exposure to the students with hands on experience on various basic Engineering practices in Electronics Engineering.				

GROUP - A (CIVIL & MECHANICAL)					
1 (I Civil Engineering Practices 12				
Plumbing Works					
Making basic pipe connections involving the fittings like valves, taps, coupling, unions, reducers, elbows					
and other components used in household fittings					
Carpentry					
Preparation of wooden joints by sawing, planning and cutting					
1.	Planning & Polishing operation				
2.	Half lap joint				
3.	Cross lap joint				

II Mechanical Engineering Practices

18

Welding Workshop

Study of welding tools and equipment's - Study of various welding methods - Instruction of BI standards and reading of welding drawings.

Approved by BoS Chairman

J. Marinj

Exercise in arc welding for making				
1.	Lap joint			
2.	Butt joint			
3.	Demonstration of gas welding and cutting.			
Machi	Machine Shop			
1.	Drilling and Tapping			
2.	Lathe Exercise – Facing operation			
3.	Lathe Exercise – Straight turning and Chamfering			
Sheet metal				
Making of small parts using sheet metal				
1.	Making of Square Tray			

GROUP - B (ELECTRICAL & ELECTRONICS)

30

Expt. No.	Description of the Experiments
1.	Residential house wiring using switches, fuse, indicator, lamp and energy meter.
2.	Fluorescent lamp and Stair case wiring.
3.	Measurement of electrical quantities – voltage, current, power & power factor in RLC circuit.
4.	Measurement of energy using single phase energy meter.
5.	Measurement of resistance to earth of an electrical equipment.
6.	Study of Electronic components and equipment's – Resistor color coding
7.	Measurement of AC signal parameter (peak-peak, rms period, frequency) using CRO.
8.	Study of logic gates AND, OR, EX-OR and NOT.
9.	Soldering & desoldering practices.
10.	Study of Fan, Iron Box, Emergency Lamp, Telephone and FM Radio.
	Total Instructional hours : 30

Approved by BoS Chairman

J.Moring

	Course Outcomes : Students will be able to			
CO1	Explain the pipe connections and identify the various components used in plumbing.			
CO2	Develop simple wooden joints using wood working tools and simple components using lathe and drilling machine.			
CO3	Construct simple lap, butt and tee joints using arc welding equipment and simple parts using sheet metal.			
CO4	Construct Residential house wiring, Fluorescent lamp wiring and Stair case wiring.			
CO5	Measure electrical quantities such as voltage, current, power & power factor in RLC Circuit, resistance to earth, AC signal parameter (peak-peak, RMS period, frequency) and ripple factor.			
CO6	Examine logic gates (AND, OR, EX-OR and NOT), Electronic components and equipment's.			

LIST OF EQUIPMENT FOR A BATCH OF 30 STUDENTS

GROUP - A (CIVIL & MECHANICAL)

DE I VO A				
SI. No.		Description of Equipment	Quantity required	
1.		orted components for plumbing, Consisting of metallic pipes, plastic s, flexible pipes, couplings, unions, elbows, plugs and other fittings.	15	
2.	Carp	entry vice (fitted to work bench)	15	
3.	Stan	dard woodworking tools	15	
4.	Mode	els of industrial trusses, door joints, furniture joints	5	
5.	Power Tools:			
	(a)	Rotary Hammer	2	
	(b)	Demolition Hammer	2	
	(c)	Circular Saw	2	
	(d)	Planer	2	
	(e)	Hand Drilling Machine	2	
	(f)	Jigsaw	2	

Approved by BoS Chairman

J.Marinj

KIT - Kalaignarkarunanidhi Institute of Technology

	2	\mathbf{n}	2
ĸ		11/	.5

6.	Arc welding transformer with cables and holders	5
7.	Welding booth with exhaust facility	5
8.	Welding accessories like welding shield, chipping hammer, wire brush, etc.	5
9.	Oxygen and acetylene gas cylinders, blow pipe and other welding outfit.	2
10.	Centre lathe	2
11.	Hearth furnace, anvil and smithy tools	2
12.	Moulding table, foundry tools	2
13.	Power Tool: Angle Grinder	2
14.	Study-purpose items: Centrifugal pump, Airconditioner	1

GROUP - B (ELECTRICAL & ELECTRONICS)

SI. No.	Description of Equipment	Quantity required	
1.	Assorted Electrical Components for House Wiring	15 sets	
2.	Electrical Measuring Instruments COIMBATORE	10 sets	
3.	Iron Box	1	
4.	Fan and Regulator	1	
5.	Emergency Lamp	1	
6.	Megger	1	
7.	Soldering Guns	10	
8.	Assorted Electronic Components for Making Circuits	50	
9.	Multipurpose PCBs	10	
10.	Multi Meters	10	

Approved by BoS Chairman

J. Moring

R - 2023———— KIT - Kalaignarkarunanidhi Institute of Technology

11.	Telephone	2
12.	FM radio	2
13.	Regulated Power Supply	2
14.	CRO (30MHz)	2
15.	Bread board	10
16.	Digital IC types (IC 7432, IC 7408, IC 7400, IC 7404, IC 7402, IC 7486)	Each 10

